WISCONSIN INDIANHEAD TECHNICAL COLLEGE CCSSE 2017 OVERVIEW

November 2017

Prepared by Office of Research and Data



WISCONSIN INDIANHEAD TECHNICAL COLLEGE



Table of Contents

Introduction1
Method2
Findings
Profile of WITC CCSSE Respondents3
WITC Student Academic Achievement5
CCSSE Benchmarks5
Student Activities9
Students' Experience at WITC10
Time on Task12
Student Satisfaction13
Goals and Retention Factors15
Student Services16
Paying for College17
Successes and Challenges – Above and Below the Mean
First Year Student Experiences19
Current Academic Year Experiences20
Institutional Improvement21

2017 Special-Focus Questions	21
Appendix A – Community College Student Report (CCSR)	25
Appendix B – 2017 Participating Colleges	39
Appendix C – CCSSE Survey Results by Campus	51
Appendix D – CCSSE Survey Results by Comparison Groups	85

INTRODUCTION

Background

In the spring of 2017, Wisconsin Indianhead Technical College (WITC) participated in The Community College Survey of Student Engagement (*CCSSE*). CCSSE, pronounced "cessie," is a national research initiative designed to provide data on learning-

Purpose

The survey instrument (Appendix A), the Community College Student Report (CCSR), is a versatile, research-based tool with multiple uses. The CCSR specifically examines both institutional practice and student behaviors, especially with respect to retention and learning. In particular, the CCSR instrument gathers information about good educational practices, specifically (a) how students spend their time, (b) retention and risk factors, (c) how they view the campus environment, (d) their perceptions of educational and personal growth, and (e) the extent to which faculty and staff engage students in learning.

NOTE: 2017 marked the first administration of the revised CCSR survey instrument. As a result, CCSSE 2017 utilizes a single-year cohort (2017 CCSSE participant colleges only) in all of its data analyses, including the computation of benchmark scores. This centered indicators of quality and success for both community and technical colleges. Results of this study will be used to identify areas of institutional strength and weakness, benchmark performance, and monitor improvement efforts.

cohort is referred to as the 2017 CCSSE Cohort. The 2018 CCSSE cohort will include participant colleges from 2017 and 2018, and in 2019, when WITC next participates in the study, CCSSE cohorts will return to the Center's customary three-year cohort model.

For the purpose of showing comparisons, the 297 participating colleges are separated into four groups, small, medium, large and extra large, based on total enrollment. For the purpose of identifying institutional successes and challenges, comparison is made between WITC and other colleges in the Nation. When this comparison is made, WITC is grouped with 135 other colleges that are in the small group.

A listing of all 297 participating colleges and the four comparison groups can be found in Appendix B.

METHOD

Process

Prior to administering the CCSR, WITC submitted a data file to CCSSE that included a listing of Spring 2017 credit courses that counted toward a degree or certificate. From this data file, CCSSE created two random stratified samples primary and alternate. The alternate sample was only used in instances where primary sample courses were cancelled prior to survey administration, when students were enrolled in more than one primary sample class, or if a faculty member declined participation in the survey.

Prior to conducting the survey, a letter was sent to faculty informing them that the WITC Research and Data Office would contact them to select a convenient time for conducting the student survey.

WITC campus staff administered surveys to students in class. All survey administrators read the CCSSE script to each class first and then instructed students to complete the survey. Students completed the surveys in 25 to 65 minutes. Completed surveys were collected, placed in an envelope with the class cover sheet, and returned to CCSSE for scanning and analysis.

WITC surveyed 624 students enrolled in undergraduate classes during the second semester of the 2016-2017 academic year, which represents 21% of spring term undergraduate students.

FINDINGS

Profile of WITC CCSSE Respondents

Table 1 shows a comparison of WITC CCSSE respondent characteristics to WITC's credit student population. There is a significant imbalance between those students that participated in CCSSE compared to WITC's actual undergraduate enrollment, especially in the gender and enrollment status categories. Approximately 81% of the respondents reported attending WITC full-time; when actually 37% of WITC's undergraduate students attend full-time. In addition, 19% of surveyed students reported attending part-time while 63% of WITC students attend part-time. This unbalanced representation is a result of two processes--random class selection and in-class administration.

 Table 1

 Comparison of CCSSE Respondents to WITC Overall Student Population

	WITC CCSSE Respondents	WITC's Overall Student Population
Gender*		
Female	45%	64%
Male	55%	36%
Race/Ethnicity		
White	91%	92%
Asian	2%	1%
Latino	1%	1%
Black	1%	1%
Native American	4%	3%
Other	2%	3%
Enrollment Status		
Full-time	81%	37%
Part-time	19%	63%
Student Age		
18 to 29	78%	64%
30 to 39	14%	19%
40 to 49	6%	11%
50 and over	2%	7%

*CCSSE included options of Other/I prefer not to respond. These were considered 'unknown' and were removed from the percentage calculations.

A total of 624 WITC students completed the CCSSE survey. Table 2 below shows the number of respondents by campus and the percent that each campus' respondents represent of the total survey population. Also shown in Table 2 is the total percentage of each campus' undergraduate enrollment for the second semester of Fiscal Year 2016-2017. This unbalanced again is a result of random class selection and inclass administration.

Table 2 Campus Location of Respondents

Campus	WITC CCSSE Respondents	Percent of Total Survey Population	*Percent of WITC's Undergraduate Population FY 2016-2017	
Ashland	42	7%	15%	
New Richmond	202	32%	30%	
Rice Lake	174	28%	34%	
Superior	206	33%	22%	
Total	624	100%	100%	

*WITC online students are not included in the overall student population as they cannot currently be surveyed using the CCSSE survey.

Education Level

Seventy-two percent (72%) of respondents reported that their highest academic credentials were either a high school diploma or a GED, while 24% reported either a vocational certificate or an associate degree. Five percent of respondents indicated they have a bachelor's degree or higher.

First-Generation Status

Nearly half of student responses indicated that neither parent has attended at least some college, these students are considered 'firstgeneration' status. Students indicate that 62% of their mothers and 50% of their fathers have at least some college education.

College Experience

Sixty-eight percent (68%) of the respondents reported starting their college career at WITC.

Support Systems

WITC students are fortunate in that they have strong support systems both from their family and friends. Nearly threefourths (74%) of students indicate that their family is extremely supportive and well over half (57%) feel that their friends are extremely supportive of their attendance at WITC.

WITC Student Academic Achievement

In order to fully understand the impact of the CCSSE results, it is important to consider and understand the organizational and professional development efforts that support WITC's commitment to continuously improve learning. WITC's "Learning First" mission establishes a strong commitment to learner success. To guide faculty and students in the assessment of learning, staff members have established course competencies, program outcomes, and employability essentials.

Course competencies provide an organized framework for planning and implementing a learning experience. This framework focuses on major skills, knowledge, attitudes, or abilities needed to perform a task effectively and efficiently.

Program outcomes are field-specific skills, attitudes, and abilities that

CCSSE Benchmarks

CCSSE uses a set of five benchmarks of effective educational practice in community/technical colleges. These benchmarks allow participating colleges with missions focused on teaching, learning and student success to gauge and monitor their performance in areas that are central to their work. They also allow colleges the opportunity to compare their performance to other similar colleges. learners are expected to master by the end of a program. Program outcomes go beyond a specific course. They pertain to the entire program.

Employabiliy essentials and indicators are universal in nature and intended to develop personal awareness, career effectiveness, and professionalism. The Collegewide outcomes are as follows:

- Communicate Effectively
- Think Critically
- Be Socially Responsible
- Be Professional

Individuals reading this report should consider the impact of the results in relation to the college's student learning initiatives and learner focus.

As the reader reviews the survey summary, the focus WITC has placed on program outcomes will be obvious in the students' responses.

The five benchmarks encompass 38 engagement items on the CCSR that reflect many of the most important aspects of the student experience. The benchmarks are:

- Active & Collaborative Learning
- Student Effort
- Academic Challenge
- Student-Faculty Interaction
- Support for Learners

Benchmark Scores

Every college has a score for each benchmark, computed by averaging the scores on survey items that comprise that benchmark. Benchmark scores are standardized so that the mean — the average of all participating students always is 50 and the standard deviation is 25. The most valuable use of benchmarks is to see an individual college's deviation from the mean, and the standardized score provides an easy way to assess whether an individual college is performing above or below the mean (50) on each benchmark. All scores are weighted as calculated by CCSSE based on the parttime/full-time status reported by surveyed students in comparison to the actual parttime/full-time student enrollments of the surveyed colleges.

As indicated in Figure 1 below, WITC's benchmark scores surpassed the small school cohort score in all five benchmark areas.

Table 3 on the next two pages show the breakdown of WITC's score compared to the CCSSE small college cohort score.

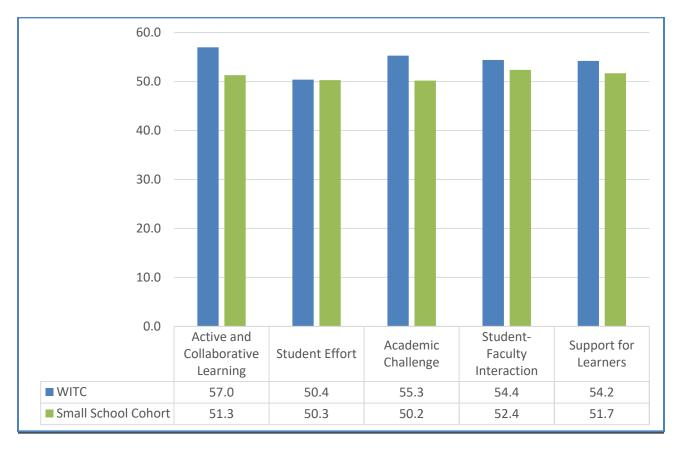


Figure 1 Comparison of Benchmark Scores

Table 3
Comparison of Benchmark Scores

Benchmark	WITC College Mean	2017 CCSSE Small School Mean
Active and Collaborative Learning	57.0	51.3
Asked questions in class or contributed to class discussions	3.22	3.00
Made a class presentation	2.51	2.17
Worked with other students on projects during class	2.79	2.60
Worked with classmates outside of class to prepare class assignments	2.11	2.00
Tutored or taught other students (paid or voluntary)	1.38	1.40
Participated in a community-based project as part of a regular course	1.34	1.41
Discussed ideas from your readings or classes with others outside of class (students, family members, co-workers, etc.)	2.63	2.55
Student Effort	50.4	50.3
Prepared two or more drafts of a paper or assignment before turning it in	2.44	2.49
Worked on a paper or project that required integrating ideas or information from various sources	2.99	2.83
Came to class without completing readings or assignments	1.77	1.82
Number of books read on your own (not assigned) for personal enjoyment or academic enrichment	0.92	0.95
Preparing for class (studying, reading, writing, rehearsing, doing homework, or other activities related to your program)	2.10	1.99
Frequency: Peer or other tutoring	0.45	0.69
Frequency: Skill labs (writing, math, etc.)	0.90	0.96
Frequency: Computer lab	1.74	1.56
Academic Challenge	55.3	50.2
Worked harder than you thought you could to meet an instructor's standards or expectations	2.70	2.66
Analyzing the basic elements of an idea, experience, or theory	3.00	2.89
Forming a new idea or understanding from various pieces of information	2.97	2.87
Making judgments about the value or soundness of information, arguments, or methods	2.64	2.65
Applying theories or concepts to practical problems or in new situations	2.99	2.76

Table 3 continued

Benchmark	WITC College Mean	2017 CCSSE Small School Mean
Using information you have read or heard to perform a new skill	3.07	2.90
Number of assigned textbooks, manuals, books, or book-length packets of course readings	2.36	2.07
Number of written papers or reports of any length	2.00	1.81
Mark the response that best represents the extent to which your examinations during the current academic year have challenged you to do your best work at this college	5.05	4.95
Encouraging you to spend significant amounts of time studying	2.98	3.02
Student-Faculty Interaction	54.4	52.4
Used email to communicate with an instructor	3.00	2.96
Discussed grades or assignments with an instructor	2.77	2.70
Talked about career plans with an instructor or advisor	2.29	2.30
Discussed ideas from your readings or classes with instructors outside of class	1.81	1.87
Received prompt feedback (written or oral) from instructors on your performance	3.04	2.81
Worked with instructors on activities other than coursework	1.63	1.57
Support for Learners	54.2	51.7
Providing the support you need to help you succeed at this college	3.30	3.07
Encouraging contact among students from different economic, social, and racial or ethnic backgrounds	2.65	2.62
Helping you cope with your non-academic responsibilities (work, family, etc.)	2.24	2.08
Providing the support you need to thrive socially	2.45	2.29
Providing the financial support you need to afford your education	2.74	2.62
Frequency: Academic advising/ planning	1.39	1.64
Frequency: Career counseling	0.58	0.57

Student Activities

The first 19 items on the CCSR asked students to respond to activities that they engaged in during the 2016-2017 academic year. For the purpose of analysis, the response categories of "often" and "very often" were combined into one category to show substantial levels of engagement. Table 4 below indicates activities where 50% or more of students reported participating in the activity.

The greatest change was the percent of students that made a class presentation, followed by those that used email to communicate with an instructor.

Table 4

Percent of Students Who Reported Participating "Often" or "Very Often" in the Following Student Activities Compared to Previous Years In Rank Order by 2017 Results

Activity	Percent of 2017 Students Responding "Often" or "Very Often"	Responding	Percent of 2013 Students Responding "Often" or "Very Often"	Percent of 2011 Students Responding "Often" or "Very Often"	Percent of 2009 Students Responding "Often" or "Very Often"
Asked questions in class or contributed to class discussions.	81%	82%	86%	82%	80%
Received prompt feedback (written or oral) from instructors on your performance	76%	78%	76%	72%	69%
Used email to communicate with an instructor	73%	70%	70%	70%	62%
Worked on a paper or project that required integrating ideas or information from various sources	71%	71%	74%	72%	68%
Worked with other students on projects during class	71%	71%	74%	73%	73%
Discussed grades or assignments with an instructor	63%	62%	64%	62%	61%
Worked harder than you thought you could to meet an instructor's standards or expectations	60%	61%	64%	61%	57%
Discussed ideas from your readings or classes with others outside of class (students, family members, coworkers, etc.)	55%	57%	62%	62%	60%
Made a class presentation	52%	47%	52%	45%	44%

Students' Experience at WITC

Question 11 on the CCSR asks students to indicate the extent that their experience at WITC contributed to their knowledge, skills, and personal development in various learning activities. For the purpose of analysis, response categories of "very much" and "quite a bit" were combined into one category to reveal substantial levels of engagement.

In 2017 "thinking critically and analytically" moved to the top of the list over "acquiring job or work-related knowledge and skills".

Table 5
Percent of Students Who Reported Participating "Quite a Bit" or
"Very Much" in the Following Student Activities In Rank Order

Activity	Percent of Students Responding "Quite a Bit" or "Very Much"
Thinking critically and analytically	77%
Acquiring job or work-related knowledge and skills	76%
Working effectively with others	74%
Learning effectively on your own	73%
Developing clearer career goals	71%
Gaining information about career opportunities	71%
Speaking clearly and effectively	58%
Writing clearly and effectively	56%
Solving numeric problems	53%

In comparison, it is also important to note what learning activities WITC students were not doing as frequently as expected to be successful in learning. Activities in which 30% or more of students reported they "never" engage in are shown in Table 6. Results of this question show a substantial increase in the percentage of students that "never" participate in two of the four areas – participated in a community-based project as a part of a regular course, and worked with instructors on activities other than coursework.

Table 6Percent of Students Who Reported Never Participating in the
Following Student Activities In Rank Order by 2017 Results

Activity	Percent of 2017 Students Responding "Never	Percent of 2015 Students Responding "Never	Percent of 2013 Students Responding "Never"	Percent of 2011 Students Responding "Never"	Percent of 2009 Students Responding "Never"
Tutored or taught other students (paid or voluntary)	68%	66%	60%	62%	62%
Participated in a community-based project as a part of a regular course	67%	58%	63%	64%	56%
Worked with instructors on activities other than coursework	47%	39%	45%	48%	48%
Discussed ideas from your readings or classes with instructors outside of class	35%	31%	33%	32%	30%

Time on Task

The table below illustrates part-time students spend more time working for pay, 21 or more hours per week, than their full-time counterparts (62% vs. 45%). Students' responses also would indicate that part-time students live closer to the campus they are attending and have more family responsibilities than full-time students. Nearly half of both full-time (46%) and part-time (47%) students spend 6-20 hours a week preparing for class.

	Attend Part-Time			Attend Full-Time		
Tasks	5 or fewer hours	6-20 hours	21 or more hours	5 or fewer hours	6-20 hours	21 or more hours
Preparing for class	43%	47%	10%	35%	46%	19%
Working for pay	17%	21%	62%	24%	31%	45%
Participating in college- sponsored activities	97%	3%	0%	96%	3%	1%
Providing care for dependents living with you	56%	15%	30%	66%	11%	23%
Commuting to and from classes	83%	17%	1%	62%	32%	5%

Table 7
Time Students Spend on Tasks by Part-Time/Full-Time Status

Student Satisfaction

A good measure of satisfaction is whether a person recommends a service or college to others. Question 35 on the CCSR asks students if they would recommend WITC to a friend or family member. As illustrated in Figure 2, 97% reported they would make such a recommendation.

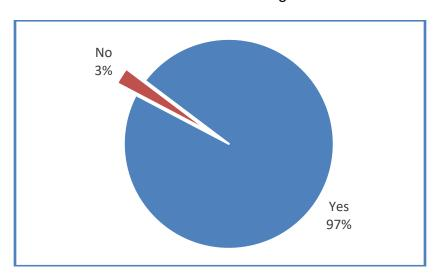


Figure 2 Students Recommending WITC

Students were also asked to evaluate their entire educational experience at WITC. The majority of students, 94%, described their educational experience as "good" or "excellent". Less than 1% reported their experience as "poor", as shown in Figure 3.

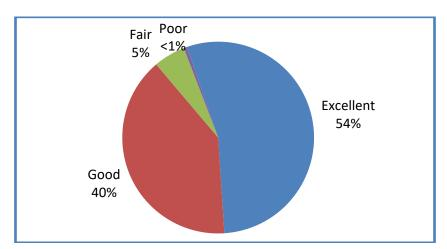


Figure 3 Evaluation of WITC Educational Experience

Another measure of student satisfaction is the percent of returning or successful students. As illustrated in Figure 4 below, 57% of students reported they would return to WITC within the next year, while 17% reported they "will accomplish their goals this term" and would not be returning to WITC. Twentysix percent (26%) reported they were "uncertain" or "had no plans to return."

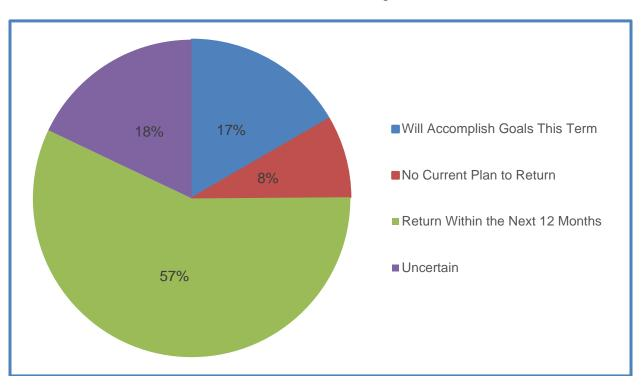


Figure 4 Future Plans for Attending WITC

Goals and Retention Factors

Students were given the opportunity to indicate "yes" or "no" in response to a list of possible goals for attending WITC. As a result, many students marked more than one goal and therefore the percentages in Table 8 total more than 100%.

Table 8 shows the percent of students by their educational objectives and

goals. As indicated, 74% attend to obtain or update job-related skills and 73% of students enroll in courses for self-improvement/personal enjoyment. Seventy-two percent (72%) of students plan on obtaining an associate degree and 66% plan to complete a certificate program. Forty-four percent (44%) plan to change careers and 32% expect to transfer to a 4-year college or university.

	Table 8	
Students'	Educational G	Goals

Educational Goal	Percent of Respondents
Obtain or update job-related skills	74%
Self-improvement/personal enjoyment	73%
Obtain an associate degree	72%
Complete a certificate program	66%
Change careers	44%
Transfer to a 4-year college or university	32%

Students were asked what issues would force them to withdraw from WITC by responding "very likely," "likely," "somewhat likely" and "not likely." Table 9 shows students' responses to specific issues that would cause them to leave WITC. Lack of finances and working fulltime were the top reasons that would cause a student to withdraw from WITC. Caring for dependents was also a significant reason why a student would stop attending WITC.

Table 9
Factors that Result in Student Departure

Factor	Very to Somewhat Likely	Not Likely
Lack of finances	64%	36%
Working full-time	52%	48%
Caring for dependents	45%	55%
Academically unprepared	34%	66%
Transfer to a 4-year college or university	32%	68%

Student Services

It is common for a student survey to ask a combination of satisfaction, use, or importance questions to gauge various student services. Unique to CCSSE is the section that asks students to link all three. Table 10 displays use, satisfaction, and importance of each service. The second set of columns shows the number of times students report using various student services.

The third column represents the percent of students who reported they were "somewhat" or "very" satisfied with the service. The fourth column corresponds to the percent of students who reported the service was "very" important.

Students reported using computer labs (47%) and library resources and services (28%) more than any other service WITC provides.

Computer labs and library resources also have the highest satisfaction ratings among respondents (96%).

Students rated financial aid advising (69%), computer labs (64%), and academic advising/planning (61%) as the most important student services.

	Frequency of Use				Satisfaction	Importance	
Service Item	5 or more times	more ²⁻⁴ 1 time Never			(Very/ Somewhat)	(Very)	
Computer lab	47%	21%	10%	23%	96%	64%	
Library resources and services	28%	27%	15%	29%	96%	55%	
Skill labs (writing, math, etc.)	21%	16%	9%	54%	92%	42%	
Student organizations	12%	19%	12%	57%	91%	27%	
Academic advising/planning	11%	44%	27%	18%	97%	61%	
Financial aid advising	8%	31%	28%	33%	93%	69%	
Peer or other tutoring	8%	8%	9%	74%	85%	37%	
Services to students with disabilities	5%	4%	4%	87%	81%	48%	
Career counseling	4%	17%	18%	60%	89%	46%	
Job placement assistance	3%	10%	11%	76%	83%	45%	
Child Care	3%	1%	1%	94%	60%	29%	
Transfer advising/planning	1%	8%	15%	75%	81%	33%	
Services for active military and veterans	1%	3%	2%	93%	68%	45%	

Table 10 Student Services by Frequency of Use, Satisfaction and Importance In Rank Order by Frequency of Use

Note: The denominator for "Satisfaction" excludes students who marked "N.A."

Paying for College

As indicated in Table 11 below, the majority of students are utilizing student loans and grants to pay their WITC tuition. Over one-third of students are using their own income and savings, 17% utilize scholarships, and 15% rely on income or savings from family for financial help. Military or veteran benefits, public assistance and employer contributions are not significant resources that WITC students use for paying for their education.

Financial Sources for WITC Tuition

Table 11

Financial Source	Major	Minor	Not a
	Source	Source	source
Student loans (bank, etc.)	47%	10%	43%
Grants	41%	13%	46%
My own income/savings	36%	41%	23%
Scholarships	17%	25%	58%
Income/savings from family	15%	20%	66%
Active military or veteran benefits	6%	2%	92%
Employer contributions	5%	7%	88%
Public assistance	5%	5%	91%

Successes and Challenges – Above and Below the Mean

Tables 12 and 13, on the next page, lists areas where WITC either fell notably above or below the mean of all other small-sized colleges participating in the spring 2017 study. The items that appear under Table 12 are items where WITC averages were significantly higher than all other small colleges. Items that appear under Table 13 are items where WITC averages were significantly lower.

A score above or below the mean does not specifically indicate a success or a challenge due to the format of the question or statement in which students responded. In WITC's case, with the exception of two items, all items in Tables 12 and 13 are considered to be successes for the college. The areas where WITC scored below the mean and are considered to be challenges are the frequency that students had serious conversations with students of a different race or ethnicity other than their own, and students being academically unprepared. Responses to one other activity (transferring to a 4-year college or university) was an area where WITC scored below the mean, but in that activity a score below the mean is actually a success for the college.

The frequency in which a student utilized academic advising or planning could be either a success or a challenge depending on the individual student.

It should be noted that "Demographic" items have been excluded from "Successes" and "Challenges."

Table 12 Above the Mean

 COLLEGE ACTIVITIES

 Asked questions in class or contributed to class discussions

 Made a class presentation

 Worked with other students on projects during class

 Received prompt feedback (written or oral) from instructors on your performance

 Applying theories or concepts to practical problems or in new situations

 Number of assigned textbooks, manuals, books, or packets of course readings

 OPINIONS ABOUT YOUR SCHOOL

 Providing the support you need to help you succeed at this college

 WEEKLY ACTIVITIES

 Working for pay

 CLASS TYPE

 Face-to-face (a class in which all instruction is face-to-face in a classroom)

 EDUCATIONAL AND PERSONAL GROWTH

 Acquiring job or work-related knowledge and skills

Gaining information about career opportunities

STUDENT SERVICES

Frequency: Services for students with disability

Satisfaction: Job placement services

Satisfaction: Financial aid advising

COLLEGE EXPERIENCES

How would you evaluate your entire educational experience at this college?

Table 13 Below the Mean

STUDENT SERVICES
Frequency: Academic advising/planning
Frequency: Peer or other tutoring
Frequency: Transfer advising/planning
Satisfaction: Transfer advising/planning
COLLEGE EXPERIENCES
Academically unprepared
Transfer to a 4-year college or university
How many total credit hours have you earned at this college, not counting the
courses you are currently taking this academic term?
How many total academic terms have you been enrolled at this college?

First Year Student Experiences

The 2017 CCSSE survey revision moved ten questions from the Special Focus Questions section to the CSSR survey instrument. Five of these questions focused on various areas within the students' first term or first year at the college, including registration, orientation, student success and developmental/remedial courses.

Table 14 looks at the percent of students participating in an organized learning community (21%), a student

success course (15%), and a first-year experience program (14%).

Figure 5 shows over half (60%) of WITC's students attended an oncampus orientation prior to beginning classes.

In Figure 6 on the next page, 53% of the students that were told they should enroll in a remedial course during their first academic term at WITC, did not enroll in one.

Table 14 First-Academic Term Participation

Type of Participation	Yes	No
Organized learning community (a formal program in which groups of students take two or more classes together)	21%	79%
Student success course (a course that teaches the skills needed to succeed in college)	15%	85%
First-year experience program	14%	86%

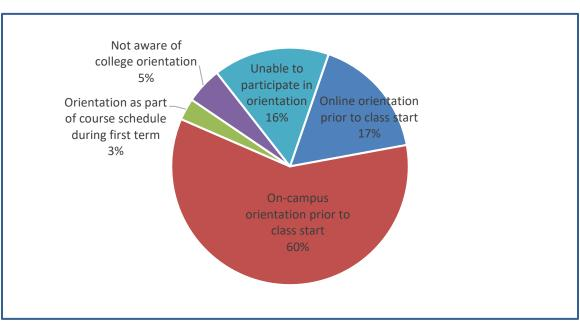
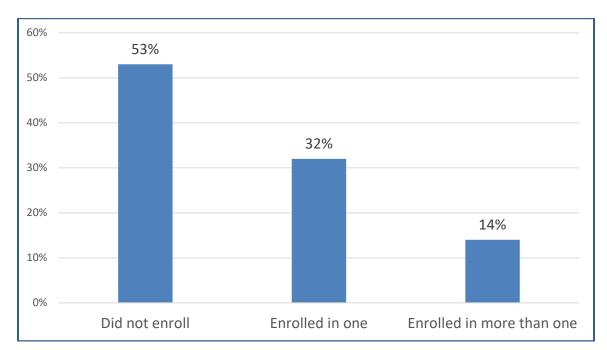


Figure 5 Time Frame Students Attended Orientation

Figure 6 Response of Students Advised to Enroll in Remedial Courses



Current Academic Year Experiences

The remaining five new questions included in the 2017 CCSR focused on student experiences during the current academic year. These questions focused on registration, attendance policies, establishing an academic plan, and supplemental instruction or assistance.

Registration

Before the first class session, nearly all students (95%) were registered for all their courses, and an additional 3% were registered for most of their courses.

Attendance Policy

Students reported their instructors explained a class attendance policy that specified how many classes could be missed without a penalty. Eighty percent (80%) reported all instructors, and 10% said most instructors explained their class policy.

Developed Academic Plan

When students who had completed their first academic term were asked if an advisor had helped them to develop an academic plan within their first term, 55% responded 'Yes.'

Supplemental Instruction

Over half (53%) of the students responding said someone at WITC contacts them if they are struggling with their studies to help get the assistance needed. During the current academic year, 80% of students never participated in supplemental instruction, while nine percent (9%) did participate at least one time a week.

Institutional Improvement

Individual survey question results for WITC are compiled and reported by campus in Appendix C. (Campus results are compiled using actual frequencies and are not weighted based on full-time/part-time enrollment status of students.)

CCSSE data serves as a diagnostic function for the college by identifying institutional strengths and challenges in terms of effective educational practice. Because of this, CCSSE results are especially useful for benchmarking, or

2017 Special-Focus Questions

CCSSE has established a regular feature that allows colleges to delve more deeply into areas of student experience and institutional performance that are fundamental to student success. The twenty 2017 "Special-Focus Questions" centered on academic advising and planning. comparing and measuring WITC against similar technical and community colleges that also participated in the study. Appendix D contains a summary of WITC responses, CCSSE small college consortium, and the total CCSSE national survey population responses. These percentages are all weighted scores as calculated by CCSSE based on the part-time/full-time status reported by surveyed students in comparison to the actual part-time/fulltime student enrollments of the surveyed colleges.

These questions primarily focused on the frequency and types of contact students had with an academic advisor in helping to meet their educational goals. Responses to the special focus questions can be found at the end of Appendices C and D.

Appendix A

	THE COMMUNITY COLLEGE SURVEY of Student Engagement	pencil to complete this survey. Mark your answers as shown in the following example:				
1	Did you begin college at this college or elsewhere?		re	○ Starte	d elsewhe	2re
	bu you begin conege <u>at ans conege</u> of elsewhere.	- Started He		- Starte	a ciscim	
2.	Thinking about this current academic term, how would you characterize your enrollment <u>at this college</u> ?	○ Full-time		⊖ Less t	han full-t	ime
3.	Have you taken this survey in another class this academic term?	O Yes		O No		
4.	In your experiences <u>at this college</u> during the current academic year, about how often have you done each of the following? (Please respond to each item)		Very often	Often	Some- times	Never
	 a. Asked questions in class or contributed to class discussions b. Made a class presentation c. Prepared two or mean drafts of a paper or assignment before 	furning it in	000	000	0 0 0	0 0 0
	 c. Prepared two or more drafts of a paper or assignment before d. Worked on a paper or project that required integrating ideas from various sources 		0	0	0	0
	e. Come to class without completing readings or assignments		0	0	0	0
	f. Worked with other students on projects during class		0	0	0	0
	g. Worked with classmates outside of class to prepare class assig	gnments	0	0	0	0
	 h. Tutored or taught other students (paid or voluntary) i. Participated in a community-based project (service-learning a a regular course 	ctivity) as a part of	0	0	0	0
	j. Used e-mail to communicate with an instructor		0	0	0	0
	k. Discussed grades or assignments with an instructor		0	0	0	0
	I. Talked about career plans with an instructor or advisor		0	0	0	0
	m. Discussed ideas from your readings or classes with instructors		0	0	0	0
	n. Received prompt feedback (written or oral) from instructors of o. Worked harder than you thought you could to meet an instru-		0	0	0	0
	or expectations		0			0
	 p. Worked with instructors on activities other than coursework q. Discussed ideas from your readings or classes with others out 	side of class	_			0
	(students, family members, co-workers, etc.) r. Had serious conversations with students who differ from you		0	0	0	0
	s. Skipped class		0	0	0	0
5.	During the current academic year, how much has your coursew at this college emphasized the following mental activities? (Please respond to each item)		Very much	Quite a bit	Some	Very little
	a. Memorizing facts, ideas, or methods from your courses and re repeat them in pretty much the same form	eadings so you can	0	0	0	0
	b. Analyzing the basic elements of an idea, experience, or theor	у	0	0	0	0
	c. Forming a new idea or understanding from various pieces of i		0	0	0	0
	d. Making judgments about the value or soundness of informatio	on, arguments,	0			0
	or methods e. Applying theories or concepts to practical problems or in nev	situations	0	0	0	0
	f. Using information you have read or heard to perform a new s		0	0	0	0
s	CANTRON. Mark Reflex® EM-252416-3:65432 ED99	© 2017 <i>CCCSE</i> ,	The Unive	sity of Texas a	t Austin, All R	ights Reserved

PLEASE DO NOT MARK IN THIS AREA

1

6352678

_

-	6.	During the current academic year, how much reading and writing have you done at this college? (Please respond to each item)	None	1–4	5-10	11–20	More than 20
Ξ		 a. Number of assigned textbooks, manuals, books, or packets of course readings b. Number of books read on your own (not assigned) for personal enjoyment or academic enrichment 	0	0	0	0	0
_		c. Number of written papers or reports of any length	0	0	0	0	0
Ξ	7.	Mark the response that best represents the extent to which your examination have challenged you to do your best work <u>at this college</u> .	ons duri	ng the c	urrent a	cademic	year
_		Extremely challenging ⑦ ⑥ ⑤ ④ ③ ②	1 Ext	remely	easy		
	8.	Which of the following have you done, or are you currently doing at this contract (Please respond to each item)	ollege?			Yes	No
		 a. Internship, field experience, co-op experience, or clinical assignment b. An English course taught specifically for students whose first language is no c. Developmental/remedial reading course (also referred to as Basic Skills, Cod. d. Developmental/remedial writing course (also referred to as Basic Skills, Code. e. Developmental/remedial math course (also referred to as Basic Skills, Collection) f. Honors course 	llege Pre	ep, etc.) p, etc.)	OL)	000000	000000
-	9.	How much does <u>this college</u> emphasize the following? (Please respond to each item)		Very much	Quite a bit	Some	Very little
Ξ		 a. Encouraging you to spend significant amounts of time studying b. Providing the support you need to help you succeed at this college c. Encouraging contact among students from different economic, social, and a student is below and below	racial or	00 (000	000	00 0
Ξ		 ethnic backgrounds d. Helping you cope with your non-academic responsibilities (work, family, ete. e. Providing the support you need to thrive socially f. Providing the financial support you need to afford your education 	tc.)	0 0 0 0	0000	0000	0 0 0 0
Ξ	10.	About how many hours do you spend in a typical 7-day week doing each of the following? (Please respond to each item)	1–5	6–10	11–20	21-30	More than 30
=		a. Preparing for class (studying, reading, writing, rehearsing, doing homework, etc.)	0	0	0	0	0
Ξ		 b. Working for pay c. Participating in college-sponsored activities (organizations, campus publications, student government, intramural sports, etc.) 	0	0	0	0	0
Ξ		 d. Providing care for dependents living with you (parents, children, spouse, etc.) e. Commuting to and from classes 	00	00	00	00	00
	11.	How much has your experience <u>at this college</u> contributed to your knowle skills, and personal development in the following areas? (<i>Please respond to each item</i>)	dge,	Very much	Quite a bit	Some	Very little
		 a. Acquiring job- or work-related knowledge and skills b. Writing clearly and effectively c. Speaking clearly and effectively d. Thinking critically and analytically e. Solving numerical problems f. Working effectively with others g. Learning effectively on your own h. Developing clearer career goals 		00000000	00000000	00000000	00000000
=		i. Gaining information about career opportunities		0	0	0	0

© 2017 CCCSE, The University of Texas at Austin, All Rights Reserved

12. This section has three parts. Please answer all three parts, indicating (1) how often you have used the following services during the current academic year, (2) how satisfied you are with the services, and (3) how important the services are to you at this college. (Please respond to each item)

		(1) Freque	ncy of U	se		(2) Satis	faction		(3)	Importa	nce
		5 or more times	2-4 times	1 time	Never	Very	Some- what	Not at all	N.A.	Very	Some- what	Not at all
a.	Academic advising/planning	0	0	0	0	0	0	0	0	0	0	0
b.	Career counseling	0	0	0	0	0	0	0	0	0	0	0
c.	Job placement assistance	0	0	0	0	0	0	0	0	0	0	0
d.	Peer or other tutoring	0	0	0	0	0	0	0	0	0	0	0
e.	Skill labs (writing, math, etc.)	0	0	0	0	0	0	0	0	0	0	0
f.	Child care	\bigcirc	0	0	0	0	0	0	0	0	0	0
g.	Financial aid advising	0	0	0	0	0	0	0	0	0	0	0
h.	Computer lab	0	0	0	0	0	0	0	0	0	0	0
i.	Student organizations	0	0	0	0	0	0	0	0	0	0	0
j.	Transfer advising/planning	0	0	0	0	0	0	0	0	0	0	0
k.	Library resources and service	s 🔿	0	0	0	0	0	0	0	0	0	0
Ι.	Services for students with											
	disabilities	0	0	0	0	0	0	0	0	0	0	0
m.	Services for active military											
	and veterans	\bigcirc	0	0	0	0		0	0	0	0	0

13. During the current academic term at this college, I completed registration before the first class session(s).

- Yes; I was registered for <u>all</u> of my courses before the first class session(s)
- O Mostly; I was registered for most of my courses before the first class session(s)
- O Partly; I was registered for some of my courses before the first class session(s)
- O No; I was not registered for any of my courses before the first class session(s)

14. The one response that best describes my experience with orientation when I first came to this college is:

- I took part in an online orientation prior to the beginning of classes
- I attended an on-campus orientation prior to the beginning of classes
- O I enrolled in an orientation course as part of my course schedule during my first academic term
- I was not aware of a college orientation
- O I was unable to participate in orientation due to scheduling or other issues

15. During my first academic year at this college, I participated in a first-year experience program.

O Yes

- O No
- 16. During my first academic term <u>at this college</u>, I participated in an <u>organized learning community</u> (a formal program in which groups of students take two or more classes together).
 - ◯ Yes

O No

- 17. During my first academic term <u>at this college</u>, I participated in a <u>student success course</u> (a course that teaches the skills needed to succeed in college).
 - O Yes

O No

- 18. I was told that I should enroll in a developmental/remedial course (also referred to as Basic Skills, College Prep, etc.) in my first academic term <u>at this college</u>, and I...
 - O Did enroll in more than one of these courses
 - O Did enroll in one of these courses
 - Did not enroll in any of these courses

○ Not applicable

=

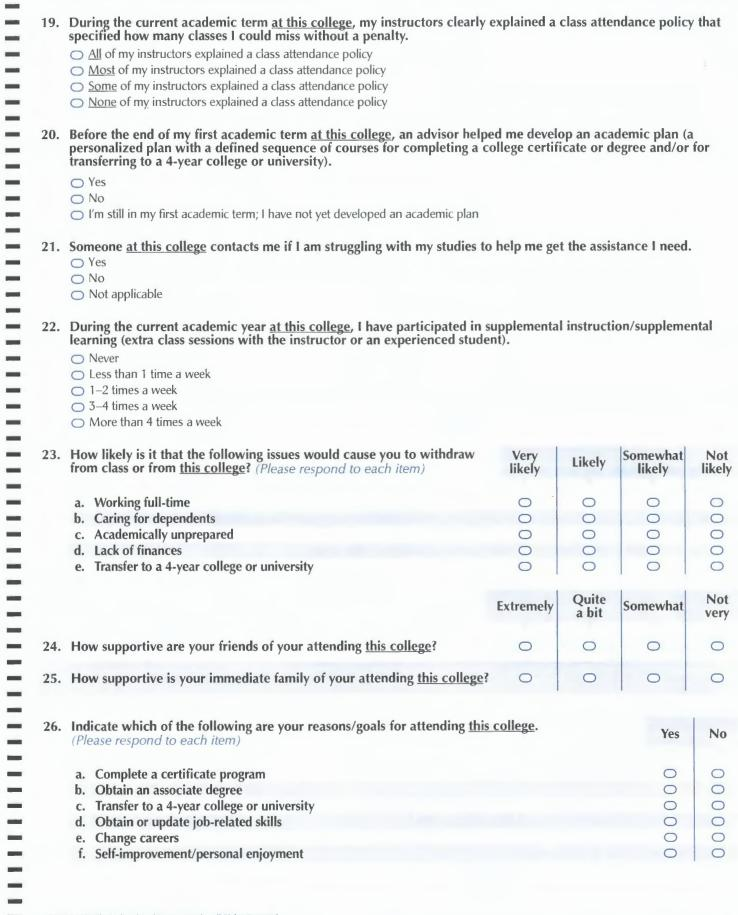
_

6352678

specified how many classes I could miss without a penalty.

PLEASE DO NOT MARK IN THIS AREA

19. During the current academic term at this college, my instructors clearly explained a class attendance policy that



© 2017 CCCSE, The University of Texas at Austin, All Rights Reserved

6352678

PLEASE DO NOT MARK IN THIS AREA

27.	Indicate which of the following are sources you use to pay for your tuition <u>at this co</u> (Please respond to each item)	ollege		Major ource	Minor source	Not sour	
	a. My own income/savings			0	0	0	,
	b. Income/savings from family			0	0	0	
	c. Employer contributions			0	0	0	
	d. Active military or veteran benefits			0	0	0	
	e. Grants			0	0	0	
	f. Scholarships			0	0	0	
	g. Student loans (bank, etc.)			0	0	0	
	h. Public assistance			0	0	0	
28.	 When do you plan to take classes at this college again? I will accomplish my goal(s) during this academic term and will not be returning I have no current plan to return Within the next 12 months Uncertain 						
29.	At this college, in what range is your overall college grade point average (GPA)? A B C D or lower I do not have a GPA at this college						
30.	In what range was your overall <u>high school</u> grade point average (GPA)? A B C D or lower I do not remember 						
	O I do not remember						
31.	 When do you most frequently take classes <u>at this college</u>? (Mark only one) Day classes (morning or afternoon) Evening classes Weekend classes 						
32.	During the current academic term, how many classes are you taking (Please respond to each item)	one	1	2	3 4	5 c mo	
	a. Face-to-face (a class in which all instruction is face-to-face in a classroom)	0	0	0	0 0)
			0	0	000		
	c. Hybrid (a class that is a mixture of face-to-face and online instruction)	0	0	0	00	0	>
33.	How many <u>total</u> credit hours have you earned <u>at this college</u> , not counting the cour academic term? None 1-14 credits 15-29 credits	rses y	ou a	re cur	rently ta	king t	his

- 30-44 credits
- 45-60 credits
- Over 60 credits

_

	34.	 How many total academic terms have you been enrolled at this college? This is my first academic term This is my second academic term This is my third or fourth academic term 		
		 This is my fifth or sixth academic term 		
		 I have been enrolled more than six academic terms 		
	35.	Would you recommend <u>this college</u> to a friend or family member?		
=		○ No		
_	36.	How would you evaluate your overall educational experience <u>at this college</u> ?		
_		Good Fair		
		O Poor		
	37.	○ Yes		
		○ No		
_	38.	Mark your age group.		
		0 20-21		
_		 ─ 22-24 ─ 25-29 		
_		0 30-39		
_		0 40-49		
_		0 50-64		
_		○ 65+		
_				
	39.	Your gender identity:		
_		O Man		
_		🔿 Woman		
_		○ Other		
		I prefer not to respond		
			Yes	No
	40.	Are you married?	0	0
Ξ	41.	Is English your native (first) language?	0	0
Ξ	42.	Are you a current or former member of the U.S. Armed Forces, Reserves, or National Guard?	\bigcirc	0
	43.	Are you an international student or non-resident alien?	0	0
Ξ	44.	Are you a student-athlete on a team sponsored by this college's athletics department?	\bigcirc	0
	45.	What is your racial or ethnic identification? (Mark all that apply) O American Indian or Alaska Native		
		Asian		
-		🔘 Black or African American		
		Hispanic or Latino		
		Pacific Islander (non-Native Hawaiian) Nutrite		
⊢ — —		 White Other 		
_				
	201	I prefer not to respond		

r

╞

HI-

46. What is the highest academic credential you have earned? (Mark only one)

- O None
- O GED
- High school diploma
- Vocational/technical certificate
- Associate degree
- Bachelor's degree
- Master's/doctoral/professional degree

47. Who in your family has attended at least some college? (Mark all that apply)

- O Mother
- O Father
- Brother/Sister
- Child
- Spouse/Partner
- Legal Guardian
- No one

			(Plea	Additional Items se respond to these items i	f requeste	ed)			
1. 🖎	₿	C	D	E	11. 🔿	₿	C	0	E
2. 🖎	₿	©	D	E	12. 🖎	₿	C	D	E
3. 🖎	₿	C	D	E	13. 🔿	₿	C	D	Ē
4. 🖎	B	C	D	E	14. 🖎	₿	C	D	Ē
5. 🕲	B	C	0	Ē	15. 🔿	₿	C	D	Ē
6. 🖎	₿	C	D	E	16. 🕭	₿	C	D	E
7. 🔬	₿	©	D	E	17. 🔿	₿	C	D	E
8. 🖎	₿	C	O	Ē	18. 🔺	₿	C	D	Ē
9. 🖎	₿	C	D	Ē	19. A	₿	C	D	E
10. 🛆	₿	C	D	Ē	20. (A)	₿	C	D	E

Using the list provided, please fill in the bubbles that correspond to the code indicating your program, major, or pathway of study. In the top row, indicate the first number in the program code. In the bottom row, indicate the second number in the program code.

0123456789

0 1 2 3 4 5 6 7 8 9

Please provide your student identification number by filling in the corresponding bubbles. For example, in the first column, indicate the first number or letter in your student ID number, and so forth. Please do not enter your social security number. (OPTIONAL)

(Please begin here)

	-														
1	1	1	1	1	1	1	1	1	1	1	1	1	1	1	1
2	2	2	2	2	2	2	2	2	2	2	2	2	2	2	2
3	3	3	3	3	3	3	3	3	3	3	3	3	3	3	3
4	4	4	4	4	4	4	4	4	4	4	4	4	4	4	4
5	5	5	5	5	5	5	5	5	5	5	5	5	5	5	5
6	6	6	6	6	6	6	6	6	6	6	6	6	6	6	6
7	7	7	7	7	\bigcirc	7	7	7	7	\bigcirc	\bigcirc	7	\bigcirc	7	\bigcirc
8	8	8	8	8	8	8	8	8	8	8	8	8	(8)	8	8
9	9	9	9	9	9	9	9	9	9	9	9	9	9	9	9
0	0	0	0	0	0	0	0	0	0	0	0	0	0	0	0
A				A							A				A
₿	B	₿	B	B	B	B	₿	B	B	B	B	₿	B	B	B
C	C	C	C	C	C	C	C	C	C	C	C	C	C	C	C
D	D	D	D	D	D	D	D	D	D	D	D	D	D	D	D
E	E	E	E	E	E	E	E	E	E	E	E	E	E	E	E
Ē	Ð	Ē	Ē	Ē	E	Ē	Ð	Ē	Ð	E	E	Ē	Ē	Ē	Ē
G	G	G	G	G	G	G	G	G	G	G	G	G	G	G	G
Ð	Ð	Œ	Ð	œ	Œ	Œ	Ð	Ð	Ð	Œ	Œ	Œ	Œ	æ	Œ
Ð			Œ	Œ	Œ	Ð	Ð		0	Œ	Ð	Ð			
J	J	J	J	J	J	J	J	J	J	J	J	J	J	J	J
K	ß	K	ß	ß	K	ß	K	K	K	K	K	K	K	K	K
Ð					D										
M	M	M	M	M	M	M	M	M	M	M	M	M	M	M	M
N	N		N	N	N	N		N	N						(\mathbb{N})
0	0	0	0	0	0	0	0	0	0	0	0	0	0	0	0
P	P	P	P	P	P	P	P	P	P	P	P	P	P	P	P
Q	0	0	0	0	0	0	Q	Q	0	0	Q	Q	0	0	Q
B	B	B	B	R	B	R	B	B	®	®	B	B	®	B	B
3	S	S	S	S	S	S	S	S	S	S	S	S	S	S	S
Ð	D	T	D	Ē	D	T	T	Ð	Œ	D	Œ	D	Œ	Ð	Ð
U	U	U	U	U	U	U	U	U	U	U	U	U	O	U	O
\heartsuit	V	\heartsuit	\heartsuit	\heartsuit	V	V	V	\heartsuit	\heartsuit	\heartsuit	V	V	\heartsuit	\heartsuit	\heartsuit
\odot	Ø	\odot	\odot	\odot	\odot	W		\odot	\odot	\mathbf{W}	W	\odot	\odot		
\otimes	\bigotimes	\bigotimes	\bigotimes	\otimes	\otimes	\bigotimes	\bigotimes	\bigotimes	\otimes	\bigotimes	\bigotimes	\bigotimes	\bigotimes	\bigotimes	\bigotimes
(\mathbf{Y})	\odot	\odot	\odot	\odot	\odot	(\mathbf{Y})	\odot	(\mathbf{Y})	\heartsuit						
Z	Z	Z			Ø	Z	Z	Z	Z	Z	Z	Z	Z	Z	Z

Thank you for sharing your views.

© 2017 CCCSE, The University of Texas at Austin, All Rights Reserved

PLEASE DO NOT MARK IN THIS AREA

8

6352678

CCSSE 2017 Special-Focus Items Academic Advising and Planning

Please mark your responses on page 7 of the survey under 'Additional Items' and <u>not on this sheet.</u> Mark only one response for each question.

Question	Responses
1. Since your first academic term <u>at this college</u> , have you met (in person or online) with an academic advisor before registering for classes each term?	A= Yes, before every academic term B= Yes, before some academic terms, but not all C= No
2. Prior to registering for classes before this academic term <u>at this</u> <u>college</u> , were you required to meet (in person or online) with an academic advisor?	A≡ Yes B= No
3. During this academic term <u>at this college</u> , how many times have you met (in person or online) with an academic advisor?	A= None B= Once C= Twice D= More than twice
4. During this academic term <u>at this college</u> , if you have met (in person or online) with an academic advisor more than once, did you meet with the same academic advisor each time?	A= Yes B= No C= I have only met with an academic advisor once this academic term <u>at this college</u> D= I have not met with an academic advisor during this academic term <u>at this college</u>
 During your most recent meeting (in person or online) with an academic advisor during this academic term <u>at this college</u>, he or she discussed when your next advising session should be. 	A= Yes B= No C= I have not met with an academic advisor during this academic term <u>at this college</u>
6. I review progress toward my academic goals <u>at this college</u> each time I meet (in person or online) with an academic advisor.	A= Strongly agree B= Agree C= Disagree D= Strongly disagree E= I have not met with an academic advisor <u>at this</u> college.
7. The first time I met with an academic advisor at this college was	 A= In person, one-on-one B= In person, in a group setting C= Online D= I have not met (in person or online) with an academic advisor at this college
8. How long did your first academic advising session at this college last?	
9. If you were told you needed to take a developmental education class <u>at this college</u> , did an academic advisor clearly explain why?	A= Yes B= No C= I was not told I needed to take developmental education classes <u>at this college</u> D= I have not met (in person or online) with an academic advisor <u>at this college</u>

Page 1 of 3

CCSSE 2017 Special-Focus Items Academic Advising and Planning

Please mark your responses on page 7 of the survey under 'Additional Items' and <u>not on this sheet.</u> Mark only one response for each question.

Question	Responses
10. Has an academic advisor <u>at this college</u> helped you select a program, major, or pathway of study?	A= Yes, prior to starting classes my first academic term at this college
	B= Yes, but after classes began my first academic term at this college
	C= No
	D= I have not met (in person or online) with an academic advisor at this college
11. Prior to meeting (in person or online) with an academic advisor at this	A= Strongly agree
college, I knew what I wanted my major to be.	B= Agree
	C= Disagree
	D= Strongly disagree
	E= I have not met with an academic advisor at this college
12. After first meeting (in person or online) with an academic advisor at	A= Changed to a shorter amount of time
this college, my understanding of how long it would take to complete my academic goals	B= Changed to a longer amount of time
my academic goals	C= Did not change
	D= I do not remember
	E= I have not met with an academic advisor at this college
13. An academic advisor at this college has clearly explained to me	A= Strongly agree
which classes I need to take in order to reach my academic goals.	B= Agree
	C= Disagree
	D= Strongly disagree
	E= I have not met (in person or online) with an academic advisor at this college
14. At this college, an academic advisor has provided me with	A= Strongly agree
information about academic support services (tutoring services,	B= Agree
writing center, math skill lab, etc.).	C= Disagree
	D= Strongly disagree
	E= I have not met (in person or online) with an academic advisor at this college
15. An academic advisor at this college has talked with me about my	A= Strongly agree
commitments outside of school (work, children, dependents, etc.) to help me figure out how many courses to take.	B= Agree
help me ligure out now many courses to take.	C= Disagree
	D= Strongly disagree
	E= I have not met (in person or online) with an academic advisor <u>at this college</u>
16. At this college, an academic advisor has discussed my career	A= Strongly agree
interests with me.	B= Agree
	C= Disagree
	D= Strongly disagree

CCSSE 2017 Special-Focus Items Academic Advising and Planning

Please mark your responses on page 7 of the survey under 'Additional Items' and <u>not on this sheet.</u> Mark only one response for each question.

Question	Responses
17. At this college, an academic advisor has discussed with me regional	A= Strongly agree
employment opportunities based on my career interests.	B= Agree
	C= Disagree
	D= Strongly disagree
	E= I have not discussed employment opportunities with an academic advisor at this college
18. At this college, what has been your main source of academic	A= Instructors
advising (help with academic goal-setting, planning, course recommendations, graduation requirements, etc.)? <i>Mark only one</i> .	B= Academic advisors (not instructors)
recommendations, graduation requirements, etc./? wark only one.	C= Friends, family, or other students
	D= College website
	E= Other college materials
19. Has an academic advisor come to one of your classes at this college	A= Yes
to speak with you about your academic goals and planning?	B= No
	C= I do not know
20. Have any of your instructors at this college recommended that you	A= Yes
meet (in person or online) with an academic advisor?	B= No

Appendix B

CCSSE Participating Colleges by Comparison Group Size

Institution	City	State
Small	Alexandria	MN
Alexandria Technical & Community College	Alexandria Anoka	MN
Anoka Technical College	Atlanta	GA
Atlanta Metropolitan State College		GA GA
Bainbridge State College	Bainbridge	
Barstow Community College	Barstow	CA
Bevill State Community College	Jasper	
Bismarck State College	Bismarck	ND
BridgeValley Community and Technical College	South Charleston	WV
Carl Sandburg College	Galesburg	IL
Carolinas College of Health Sciences	Charlotte	NC
Cascadia College	Bothell	WA
Casper College	Casper	WY
Central Virginia Community College	Lynchburg	VA
Central Wyoming College	Riverton	WY
Chipola College	Marianna	FL
Clarendon College	Clarendon	TX
Cleveland Community College	Shelby	NC
Cleveland State Community College	Cleveland	TN
Clovis Community College	Clovis	NM
Coastal Bend College	Beeville	TX
Cochise College	Sierra Vista	AZ
College of Menominee Nation	Keshena	WI
College of the Mainland	Texas City	ТХ
Columbia Gorge Community College	The Dalles	OR
Craven Community College	New Bern	NC
Dabney S. Lancaster Community College	Clifton Forge	VA
Danville Area Community College	Danville	IL
Danville Community College	Danville	VA
Davidson County Community College	Thomasville	NC
Dodge City Community College	Dodge City	KS
Dyersburg State Community College	Dyersburg	TN
East Central College	Union	MO
East Central Community College	Decatur	MS
East Georgia State College	Swainsboro	GA

Institution	City	State
Eastern Gateway Community College	Steubenville	ОН
Eastern Wyoming College	Torrington	WY
Ellsworth Community College	Iowa Falls	IA
Fond du Lac Tribal and Community College	Cloquet	MN
Frank Phillips College	Borger	ТΧ
Garden City Community College	Garden City	KS
Gogebic Community College	Ironwood	MI
Grays Harbor College	Aberdeen	WA
Great Bay Community College	Portsmouth	NH
Harrisburg Area Community College - Gettysburg Campus	Harrisburg	PA
Harrisburg Area Community College - Lancaster Campus	Harrisburg	PA
Harrisburg Area Community College - Lebanon Campus	Harrisburg	PA
Harrisburg Area Community College - York Campus	Harrisburg	PA
Hibbing Community College	Hibbing	MN
Hopkinsville Community College	Hopkinsville	KY
Independence Community College	Independence	KS
Itasca Community College	Grand Rapids	MN
James Sprunt Community College	Kenansville	NC
Kankakee Community College	Kankakee	IL
Kaskaskia College	Centralia	IL
Klamath Community College	Klamath Falls	OR
Lac Courte Oreilles Ojibwa Community College	Hayward	WI
Lakes Region Community College	Laconia	NH
Lamar State College - Orange	Orange	ТΧ
Laramie County Community College	Cheyenne	WY
M State Detroit Lakes Campus	Fergus Falls	MN
M State Fergus Falls Campus	Fergus Falls	MN
M State Moorhead Campus	Fergus Falls	MN
M State Wadena Campus	Fergus Falls	MN
Madisonville Community College	Madisonville	KY
Manchester Community College	Manchester	NH
Marion Military Institute	Marion	AL
Marshalltown Community College	Marshalltown	IA
Maysville Community & Technical College	Maysville	KY

Institution	City	State
Meridian Community College	Meridian	MS
Mesabi Range College	Virginia	MN
Mid-Plains Community College	North Platte	NE
Mid-State Technical College	Wisconsin Rapids	WI
Miles Community College	Miles City	MT
Minnesota West - Canby	Worthington	MN
Minnesota West - Granite Falls	Worthington	MN
Minnesota West - Jackson	Worthington	MN
Minnesota West - Pipestone	Worthington	MN
Minnesota West - Worthington	Worthington	MN
Missouri State University-West Plains	West Plains	MO
Mohave Community College	Kingman	AZ
Nashua Community College	Nashua	NH
New Mexico State University Alamogordo	Alamogordo	NM
North Central Missouri College	Trenton	MO
North Central State College	Mansfield	OH
North Florida Community College	Madison	FL
North Iowa Area Community College	Mason City	IA
Northeast Lakeview College	Universal City	ТΧ
Northeastern Technical College	Cheraw	SC
Northern Wyoming Community College District	Sheridan	WY
Northwest College	Powell	WY
Northwest Iowa Community College	Sheldon	IA
Northwest Kansas Technical College	Goodland	KS
Owensboro Community and Technical College	Owensboro	KY
Palo Verde College	Blythe	CA
Pine Technical and Community College	Pine City	MN
Porterville College	Porterville	CA
Rainy River Community College	International Falls	MN
Reading Area Community College	Reading	PA
Redlands Community College	El Reno	OK
Rend Lake College	Ina	IL
River Parishes Community College	Gonzales	LA
Riverland Community College	Austin	MN
Roanoke-Chowan Community College	Ahoskie	NC
Savannah Technical College	Savannah	GA
South Arkansas Community College	El Dorado	AR

Institution	City	State
South Central College	North Mankato	MN
South Georgia State College	Douglas	GA
South Mountain Community College	Phoenix	AZ
South Piedmont Community College	Monroe	NC
Southeastern Community College	West Burlington	IA
Southwestern Community College	Creston	IA
Southwestern Indian Polytechnic Institute	Albuquerque	NM
Stanly Community College	Albemarle	NC
Texarkana College	Texarkana	ТХ
Tillamook Bay Community College	Tillamook	OR
Trenholm State Community College	Montgomery	AL
University of Arkansas Community College at Batesville	Batesville	AR
University of Pittsburgh at Titusville Campus	Titusville	PA
Vermilion Community College	Ely	MN
Vernon College	Vernon	ТΧ
Victoria College	Victoria	ТΧ
Virginia Highlands Community College	Abingdon	VA
Washington State Community College	Marietta	OH
West Virginia Northern Community College	Wheeling	WV
Western Nebraska Community College	Scottsbluff	NE
Western Piedmont Community College	Morganton	NC
Western Technical College	La Crosse	WI
Western Wyoming Community College	Rock Springs	WY
Whatcom Community College	Bellingham	WA
White Mountains Community College	Berlin	NH
Wichita Area Technical College	Wichita	KS
Williamsburg Technical College	Kingstree	SC
Williston State College	Williston	ND
Wisconsin Indianhead Technical College	Shell Lake	WI
Zane State College	Zanesville	OH
Medium		
Alvin Community College	Alvin	ТΧ
Angelina College	Lufkin	ТХ
Berkeley City College	Berkeley	CA
Big Sandy Community and Technical College	Prestonsburg	KY
Bossier Parish Community College	Bossier City	LA

Institution	City	State
Central Arizona College	Coolidge	AZ
Central Community College	Grand Island	NE
Central Oregon Community College	Bend	OR
Cerro Coso Community College	Ridgecrest	CA
Clark State Community College	Springfield	OH
College of Alameda	Alameda	CA
College of Central Florida	Ocala	FL
College of Southern Idaho	Twin Falls	ID
Columbia Basin College	Pasco	WA
Columbia State Community College	Columbia	ΤN
Community College of Vermont	Montpelier	VT
Crafton Hills College	Yuciapa	CA
Elizabethtown Community & Technical College	Elizabethtown	KY
Florence-Darlington Technical College	Florence	SC
Gateway Community and Technical College	Florence	KY
GateWay Community College	Phoenix	AZ
Georgia Highlands College	Rome	GA
Georgia Military College	Milledgeville	GA
Harford Community College	Bel Air	MD
Hawkeye Community College	Waterloo	IA
Heartland Community College	Normal	IL
Holyoke Community College	Holyoke	MA
Horry-Georgetown Technical College	Conway	SC
Inver Hills Community College	Inver Grove Heights	MN
Iowa Central Community College	Fort Dodge	IA
Iowa Western Community College	Council Bluffs	IA
Jackson College	Jackson	MI
Jackson State Community College	Jackson	ΤN
Lake Superior College	Duluth	MN
Lakeland Community College	Kirtland	OH
Lehigh Carbon Community College	Schnecksville	PA
Linn-Benton Community College	Albany	OR
Massachusetts Bay Community College	Wellesley Hills	MA
McHenry County College	Crystal Lake	IL
Merritt College	Oakland	CA
Motlow State Community College	Tullahoma	ΤN
Muskegon Community College	Muskegon	MI

Institution	City	State
North Hennepin Community College	Brooklyn Park	MN
North Idaho College	Coeur d'Alene	ID
North Shore Community College	Danvers	MA
Northeast Community College	Norfolk	NE
Northeast Iowa Community College	Calmar	IA
Northeast State Community College	Blountville	ΤN
Northern Oklahoma College	Tonkawa	OK
Okanagan College	Kelowna	BC
Piedmont Technical College	Greenwood	SC
Pueblo Community College	Pueblo	CO
Quincy College	Quincy	MA
Roane State Community College	Harriman	ΤN
Rochester Community and Technical College	Rochester	MN
Rogue Community College	Grants Pass	OR
Rowan College at Gloucester County	Sewell	NJ
Rowan-Cabarrus Community College	Salisbury	NC
Saint Paul College	Saint Paul	MN
Shelton State Community College	Tuscaloosa	AL
Shoreline Community College	Shoreline	WA
Skagit Valley College	Mount Vernon	WA
South Louisiana Community College	Lafayette	LA
South Puget Sound Community College	Olympia	WA
Spokane Falls Community College	Spokane	WA
Springfield Technical Community College	Springfield	MA
St. Cloud Technical and Community College	St. Cloud	MN
Tacoma Community College	Tacoma	WA
Temple College	Temple	ТΧ
Trinity Valley Community College	Athens	ТΧ
University of Cincinnati Blue Ash College	Blue Ash	OH
Walters State Community College	Morristown	ΤN
Western Iowa Tech Community College	Sioux City	IA
Wharton County Junior College	Wharton	ТΧ
Large		
Amarillo College	Amarillo	ТΧ
Anoka-Ramsey Community College	Coon Rapids	MN
Arapahoe Community College	Littleton	CO
Bellevue College	Bellevue	WA

Bristol Community College Fall River MA	
Puelo County Community College Newtown	
Bucks County Community College Newtown PA	
Butler Community College El Dorado KS	
Butte College Oroville CA	
Century College White Bear Lake MN	
Chandler-Gilbert Community College Chandler AZ	
Chattanooga State Community College Chattanooga TN	
Daytona State College Daytona Beach FL	
Del Mar College Corpus Christi TX	
Delta College University Center MI	
Eastern Iowa Community CollegesDavenportIA	
El Centro College Dallas TX	
Elgin Community College Elgin IL	
Estrella Mountain Community College Avondale AZ	
Forsyth Technical Community College Winston-Salem NC	
Grand Rapids Community College Grand Rapids MI	
Greenville Technical College Greenville SC	
Guilford Technical Community College Jamestown NC	
Harrisburg Area Community College - Harrisburg Harrisburg PA Campus	
Illinois Central College East Peoria IL	
Jefferson Community and Technical College Louisville KY	
Joliet Junior College Joliet IL	
Kalamazoo Valley Community College Kalamazoo MI	
Kirkwood Community College Cedar Rapids IA	
Lane Community College Eugene OR	
Laney College Oakland CA	
Lansing Community College Lansing MI	
Lorain County Community College Elyria OH	
Metropolitan Community College Omaha NE	
Midlands Technical College Columbia SC	
Minneapolis Community and Technical College Minneapolis MN	
Montgomery County Community College Blue Bell PA	
Mott Community College Flint MI	
Nashville State Community College Nashville TN	
Navarro College Corsicana TX	
Norco College Norco CA	

Institution	City	State
Northampton Community College	Bethlehem	PA
Ozarks Technical Community College	Springfield	МО
Palo Alto College	San Antonio	ТΧ
Paradise Valley Community College	Phoenix	AZ
Pasco-Hernando State College	New Port Richey	FL
Passaic County Community College	Paterson	NJ
Pellissippi State Community College	Knoxville	TN
Phoenix College	Phoenix	AZ
Raritan Valley Community College	Branchburg	NJ
Rowan College at Burlington County	Mt. Laurel	NJ
San Jacinto College - Central Campus	Pasadena	ТΧ
San Jacinto College - North Campus	Pasadena	ТΧ
San Jacinto College - South Campus	Pasadena	ТΧ
Scottsdale Community College	Scottsdale	AZ
Southeast Community College	Lincoln	NE
Southwest Tennessee Community College	Memphis	TN
Spokane Community College	Spokane	WA
St. Philip's College	San Antonio	ТХ
Stark State College	North Canton	OH
Thomas Nelson Community College	Hampton	VA
Truckee Meadows Community College	Reno	NV
University of Wisconsin Colleges	Madison	WI
Volunteer State Community College	Gallatin	TN
Extra-Large		
Bakersfield College	Bakersfield	CA
Broward College	Ft. Lauderdale	FL
City College of San Francisco	San Francisco	CA
College of DuPage	Glen Ellyn	IL
College of Southern Nevada	Las Vegas	NV
Columbus State Community College	Columbus	OH
El Paso Community College	El Paso	ТХ
Florida SouthWestern State College	Fort Myers	FL
Fresno City College	Fresno	CA
Glendale Community College	Glendale	AZ
Houston Community College	Houston	ТΧ
Indian River State College	Fort Pierce	FL
Mesa Community College	Mesa	AZ

Institution	City	State
Metropolitan Community College	Kansas City	MO
Milwaukee Area Technical College	Milwaukee	WI
Modesto Junior College	Modesto	CA
Moraine Valley Community College	Palos Hills	IL
Northern Virginia Community College	Annandale	VA
Northwest Vista College	San Antonio	ТΧ
San Antonio College	San Antonio	ТΧ
Santa Monica College	Santa Monica	CA
Seminole State College of Florida	Sanford	FL
St. Petersburg College	Clearwater	FL
Tulsa Community College	Tulsa	OK
Valencia College	Orlando	FL

Appendix C

Appendix C 2017 CCSSE Survey Results by Campus

1. Did you begin college at WITC or elsewhere?	Started Here	Started Elsewhere
WITC	68%	32%
Ashland	79%	21%
New Richmond	66%	34%
Rice Lake	71%	29%
Superior	67%	33%

2. Thinking about this current academic term, how would you characterize your enrollment at this college?	Full-time	Less than Full-time
WITC	81%	19%
Ashland	88%	12%
New Richmond	80%	20%
Rice Lake	75%	25%
Superior	84%	16%

3.* Have you taken this survey in another class this term?	Yes	No
WITC	<1%	100%
Ashland	0%	100%
New Richmond	0%	100%
Rice Lake	0%	100%
Superior	<1%	100%

*All other questions have duplicate responses removed.

4. In your experiences at WITC during the current academic year, about how often have you done each of the following?	Very Often	Often	Some- times	Never
a. Asked questions in class or contributed to c	lass discus	sions		
WITC	47%	34%	18%	1%
Ashland	57%	31%	12%	0%
New Richmond	44%	39%	16%	1%
Rice Lake	47%	30%	22%	1%
Superior	48%	33%	18%	<1%
b. Made a class presentation				
WITC	19%	32%	41%	7%
Ashland	19%	31%	33%	17%
New Richmond	21%	38%	37%	4%
Rice Lake	24%	28%	39%	9%
Superior	13%	31%	50%	6%

4.	In your experiences at WITC during the			0	
	current academic year, about how often	Very	Often	Some-	Never
	have you done each of the following?	Often		times	
С.	Prepared two or more drafts of a paper or ass	signment	before tui	rning it in	
WITC		17%	30%	37%	16%
	Ashland	12%	38%	29%	21%
	New Richmond	13%	23%	46%	17%
	Rice Lake	22%	36%	29%	14%
	Superior	17%	29%	37%	17%
d.	Worked on a paper or project that required intervarious sources	tegrating	ideas or i	nformatio	n from
WITC		33%	39%	26%	3%
	Ashland	43%	36%	17%	5%
	New Richmond	28%	39%	31%	2%
	Rice Lake	39%	41%	17%	3%
	Superior	30%	37%	30%	3%
e.	Come to class without completing readings or				
WITC		3%	8%	50%	40%
	Ashland	2%	12%	50%	36%
	New Richmond	3%	9%	49%	39%
	Rice Lake	3%	6%	55%	36%
	Superior	2%	8%	46%	44%
f.	Worked with other students on projects during	g class			
WITC		33%	38%	25%	4%
	Ashland	49%	39%	12%	0%
	New Richmond	36%	38%	23%	3%
	Rice Lake	25%	38%	32%	5%
	Superior	33%	38%	24%	5%
g.	Worked with classmates outside of class to pl	repare cla	ass assigi	nments	
WITC		13%	20%	42%	25%
	Ashland	17%	26%	33%	24%
	New Richmond	14%	21%	42%	24%
	Rice Lake	14%	23%	44%	19%
	Superior	11%	14%	43%	31%
h.	Tutored or taught other students (paid or volu		-		
WITC		3%	6%	24%	68%
	Ashland	7%	7%	43%	43%
	New Richmond	4%	7%	23%	66%
	Rice Lake	2%	5%	15%	78%
	Superior	2%	4%	28%	66%
i.	Participated in a community-based project as		a regular	course	
WITC		3%	7%	23%	67%
	Ashland	5%	14%	36%	45%
	New Richmond	3%	2%	22%	73%
	Rice Lake	3%	7%	22%	67%
	Superior	3%	11%	22%	64%

4.	In your experiences at WITC during the			•	
	current academic year, about how often	Very	Often	Some-	Never
	have you done each of the following?	Often		times	
<i>j.</i>	Used e-mail to communicate with an instructo	r			
WITC		41%	32%	22%	6%
	Ashland	41%	20%	24%	15%
	New Richmond	40%	36%	22%	3%
	Rice Lake	49%	25%	19%	7%
	Superior	36%	36%	23%	5%
k.	Discussed grades or assignments with an inst	tructor			
WITC		25%	38%	33%	4%
	Ashland	24%	50%	24%	2%
	New Richmond	23%	36%	37%	4%
	Rice Lake	30%	37%	29%	4%
	Superior	22%	39%	34%	5%
Ι.	Talked about career plans with an instructor of				
WITC		18%	29%	40%	14%
	Ashland	17%	43%	36%	5%
	New Richmond	14%	29%	40%	17%
	Rice Lake	17%	24%	45%	14%
	Superior	22%	29%	37%	11%
т.	Discussed ideas from your readings or classe				
WITC		6%	14%	45%	35%
	Ashland	14%	19%	29%	38%
	New Richmond	4%	12%	46%	38%
	Rice Lake	7%	9%	53%	31%
	Superior	5%	19%	40%	36%
п.	Received prompt feedback (written or oral) fro				
WITC		33%	43%	22%	2%
	Ashland	36%	36%	26%	2%
	New Richmond	28%	48%	21%	3%
	Rice Lake	41%	34%	23%	2%
	Superior	29%	48%	21%	2%
0.	Worked harder than you thought you could to expectations	meet an	instructor	's standa	rds or
WITC		23%	37%	34%	6%
	Ashland	38%	36%	19%	7%
	New Richmond	19%	32%	42%	6%
	Rice Lake	24%	37%	31%	8%
	Superior	21%	43%	31%	5%
р.	Worked with instructors on activities other that				
WITC		6%	12%	36%	47%
	Ashland	12%	19%	48%	21%
	New Richmond	4%	10%	42%	45%
	Rice Lake	6%	6%	29%	58%
	Superior	5%	16%	34%	44%

4.	In your experiences at WITC during the current academic year, about how often have you done each of the following?	Very Often	Often	Some- times	Never
q.	Discussed ideas from your readings or classe (students, family members, co-workers, etc.)	s with oth	ners outsi	de of clas	S
WITC	(,,,,,,,,,	21%	34%	36%	9%
	Ashland	29%	40%	29%	2%
	New Richmond	16%	32%	44%	8%
	Rice Lake	24%	34%	32%	10%
	Superior	23%	35%	33%	9%
r.	Had serious conversations with students who	differ from	т уои		
WITC		10%	24%	43%	22%
	Ashland	12%	43%	36%	10%
	New Richmond	9%	21%	40%	29%
	Rice Lake	9%	19%	47%	25%
	Superior	12%	27%	44%	16%
S.	Skipped class				
WITC		<1%	2%	39%	58%
	Ashland	0%	5%	31%	64%
	New Richmond	1%	2%	45%	52%
	Rice Lake	0%	2%	39%	59%
	Superior	1%	2%	36%	61%

5.	During the current academic year, how much has your coursework at WITC emphasized the following mental activities?	Very Much	Quite A Bit	Some	Very Little
а.	Memorizing facts, ideas, or methods from you repeat them in pretty much the same form	r courses	and read	dings so y	vou can
WITC		30%	36%	28%	7%
	Ashland	38%	36%	21%	5%
	New Richmond	27%	32%	32%	9%
	Rice Lake	30%	40%	25%	4%
	Superior	30%	36%	27%	7%
b.	Analyzing the basic elements of an idea, expe	erience, o	r theory		
WITC		33%	41%	22%	4%
	Ashland	29%	60%	7%	5%
	New Richmond	28%	44%	25%	3%
	Rice Lake	33%	33%	28%	5%
	Superior	40%	40%	18%	2%
С.	Forming a new idea or understanding from va	rious pied	ces of info	ormation	
WITC		29%	45%	23%	2%
	Ashland	33%	48%	20%	0%
	New Richmond	21%	47%	28%	3%
	Rice Lake	32%	43%	22%	2%
	Superior	33%	45%	20%	1%

5.	During the current academic year, how much has your coursework at WITC emphasized the following mental activities?	Very Much	Quite A Bit	Some	Very Little
d.	Making judgments about the value or soundne methods	ess of info	ormation,	argumen	ts, or
WITC		20%	38%	32%	9%
	Ashland	19%	48%	29%	5%
	New Richmond	14%	39%	39%	9%
	Rice Lake	22%	37%	29%	11%
	Superior	24%	38%	29%	9%
е.	Applying theories or concepts to practical prol	blems or i	n new sit	uations	
WITC		38%	37%	21%	4%
	Ashland	52%	36%	7%	5%
	New Richmond	29%	45%	23%	3%
	Rice Lake	37%	33%	25%	5%
	Superior	43%	34%	19%	3%
f.	Using information you have read or heard to p	perform a	new skill		
WITC		46%	33%	18%	3%
	Ashland	76%	19%	5%	0%
	New Richmond	38%	36%	22%	4%
	Rice Lake	44%	29%	23%	3%
	Superior	51%	36%	12%	<1%

6.	During the current academic year, how much reading and writing have you done at WITC?	None	1 to 4	5 to 10	11 to 20	More than 20		
а.	a. Number of assigned textbooks, manuals, books, or packets of course readings							
WITC		1%	18%	34%	19%	29%		
	Ashland	2%	14%	40%	17%	26%		
	New Richmond	1%	17%	34%	14%	34%		
	Rice Lake	1%	17%	36%	21%	25%		
	Superior	0%	19%	30%	22%	29%		
b.	Number of books read on your own (not a academic enrichment	ssigned) for per	sonal er	njoymen	t or		
WITC		44%	39%	10%	3%	4%		
	Ashland	31%	48%	17%	5%	0%		
	New Richmond	53%	32%	7%	4%	3%		
	Rice Lake	41%	42%	10%	2%	4%		
	Superior	40%	43%	10%	2%	4%		
С.	Number of written papers or reports of any	y length						
WITC		5%	31%	33%	19%	12%		
	Ashland	5%	19%	26%	21%	29%		
	New Richmond	7%	39%	26%	17%	10%		
	Rice Lake	2%	22%	39%	21%	16%		
	Superior	4%	33%	36%	20%	8%		

7. Mark the box that best represents	Extremely Challenging Extreme					xtremel	y Easy
the extent to which your examinations during the current academic year have challenged you to do your best work at WITC.	7	6	5	4	3	2	1
WITC	10%	24%	36%	23%	4%	2%	1%
Ashland	7%	41%	37%	12%	2%	0%	0%
New Richmond	12%	21%	36%	26%	3%	3%	1%
Rice Lake	10%	26%	36%	21%	4%	2%	1%
Superior	11%	23%	36%	23%	5%	2%	1%

8.	Which of the following have you done, or are		
0.	you currently doing at WITC?	Yes	No
a.	Internship, field experience, co-op experience,	or clinical assign	ment
WITC		42%	58%
	Ashland	60%	40%
	New Richmond	39%	61%
	Rice Lake	39%	61%
	Superior	44%	56%
b.	An English course taught specifically for stude English (ESL, ESOL)	ents whose first lai	nguage is not
WITC		4%	96%
	Ashland	0%	100%
	New Richmond	3%	97%
	Rice Lake	6%	94%
	Superior	5%	96%
С.	Developmental/remedial reading course (also Prep, etc.)	referred to as Bas	sic Skills, College
WITC		16%	84%
	Ashland	10%	90%
	New Richmond	11%	89%
	Rice Lake	14%	86%
	Superior	24%	76%
d.	Developmental/remedial writing course (also r Prep, etc.)	eferred to as Bas	ic Skills, College
WITC		24%	76%
	Ashland	21%	79%
	New Richmond	16%	84%
	Rice Lake	29%	71%
	Superior	30%	71%
е.	Developmental/remedial math course (also rea Prep, etc.)	ferred to as Basic	Skills, College
WITC		25%	75%
	Ashland	31%	69%
	New Richmond	25%	75%
	Rice Lake	21%	79%
L			

8. Which of the following have you done, or are you currently doing at WITC?	Yes	No
Superior	28%	72%
f. Honors course		
WITC	2%	98%
Ashland	0%	100%
New Richmond	1%	100%
Rice Lake	1%	99%
Superior	5%	95%

9.	How much does WITC emphasize the following?	Very Much	Quite a Bit	Some	Very Little
a.	Encouraging you to spend significant amount				
WITC		32%	38%	27%	4%
	Ashland	38%	40%	21%	0%
	New Richmond	23%	41%	32%	5%
	Rice Lake	38%	33%	25%	3%
	Superior	34%	37%	25%	4%
b.	Providing the support you need to help you su	ucceed at	this colle	ge	
WITC		46%	40%	12%	2%
	Ashland	57%	36%	5%	2%
	New Richmond	38%	49%	9%	3%
	Rice Lake	48%	37%	14%	1%
	Superior	49%	34%	15%	1%
С.	Encouraging contact among students from dia or ethnic backgrounds		onomic, s	ocial, and	l racial
WITC		22%	30%	35%	13%
	Ashland	29%	33%	33%	5%
	New Richmond	13%	34%	39%	14%
	Rice Lake	28%	22%	34%	16%
	Superior	24%	34%	32%	11%
d.	Helping you cope with your non-academic res	sponsibilit	ies (work	, family, e	tc.)
WITC		13%	23%	39%	25%
	Ashland	15%	37%	39%	10%
	New Richmond	9%	21%	44%	26%
	Rice Lake	16%	21%	36%	27%
	Superior	14%	25%	36%	24%
е.	Providing the support you need to thrive social	ally			
WITC		15%	32%	39%	15%
	Ashland	21%	38%	36%	5%
	New Richmond	11%	33%	41%	14%
	Rice Lake	16%	29%	36%	19%
	Superior	16%	31%	40%	14%
<i>f.</i>	Providing the financial support you need to af			n	
WITC		29%	31%	28%	12%
	Ashland	31%	31%	21%	17%
	New Richmond	19%	35%	31%	15%

9.	How much does WITC emphasize the following?	Very Much	Quite a Bit	Some	Very Little
	Rice Lake	37%	27%	28%	7%
	Superior	31%	32%	26%	11%

10.	About how many hours do you	Hours Per Week					
10.	spend in a typical 7-day week doing each of the following?	None	1-5	6-10	11- 20	21- 30	More than 30
a.	Preparing for class (studying, reading,		rehear				
WITC		3%	34%	24%	22%	10%	8%
	Ashland	2%	19%	24%	31%	12%	12%
	New Richmond	3%	37%	26%	19%	9%	5%
	Rice Lake	0%	33%	26%	24%	9%	8%
	Superior	4%	34%	20%	22%	11%	8%
b.	Working for pay						
WITC		14%	8%	9%	20%	24%	25%
	Ashland	17%	12%	10%	21%	21%	19%
	New Richmond	13%	6%	5%	19%	26%	30%
	Rice Lake	14%	6%	13%	18%	26%	23%
	Superior	14%	11%	11%	21%	20%	22%
С.	Participating in college-sponsored acti student government, intramural sports		organiza	ntions, c	ampus µ	oublicat	ions,
WITC		70%	26%	2%	1%	<1%	<1%
	Ashland	55%	43%	2%	0%	0%	0%
	New Richmond	76%	19%	3%	1%	0%	1%
	Rice Lake	72%	24%	2%	1%	1%	0%
	Superior	65%	32%	1%	1%	1%	0%
d.	Providing care for dependents living w	vith you	(parents	s, childr	en, spol	use, etc	.)
WITC		48%	16%	7%	4%	3%	21%
	Ashland	52%	14%	7%	0%	10%	17%
	New Richmond	54%	17%	7%	3%	0%	19%
	Rice Lake	44%	16%	7%	4%	4%	26%
	Superior	45%	15%	9%	6%	5%	19%
е.	Commuting to and from classes						
WITC		5%	61%	24%	5%	2%	3%
	Ashland	2%	74%	21%	0%	2%	0%
	New Richmond	6%	62%	21%	6%	1%	3%
	Rice Lake	6%	53%	28%	7%	2%	5%
	Superior	5%	64%	24%	4%	1%	1%

11.	How much has your experience at WITC contributed to your knowledge, skills, and personal development in the following areas?	Very Much	Quite a Bit	Some	Very Little	
a.	a. Acquiring job or work-related knowledge and skills					
WITC		44%	32%	16%	8%	

11.	How much has your experience at WITC		.		
	contributed to your knowledge, skills, and	Very	Quite	Some	Very
	personal development in the following areas?	Much	a Bit		Little
	Ashland	67%	21%	12%	0%
	New Richmond	37%	35%	19%	9%
	Rice Lake	38%	33%	19%	10%
	Superior	51%	30%	12%	7%
b.	Writing clearly and effectively				
WITC		21%	35%	30%	14%
	Ashland	29%	40%	26%	5%
	New Richmond	17%	39%	31%	13%
	Rice Lake	26%	35%	24%	15%
	Superior	19%	31%	35%	15%
С.	Speaking clearly and effectively				
WITC		22%	36%	30%	12%
	Ashland	29%	40%	29%	2%
	New Richmond	19%	35%	33%	13%
	Rice Lake	28%	32%	26%	13%
	Superior	19%	40%	30%	11%
d.	Thinking critically and analytically				
WITC		35%	42%	18%	5%
	Ashland	45%	43%	10%	2%
	New Richmond	27%	47%	19%	7%
	Rice Lake	38%	35%	21%	6%
	Superior	39%	44%	15%	2%
е.	Solving numerical problems				
WITC		23%	30%	31%	16%
	Ashland	29%	38%	26%	7%
	New Richmond	18%	35%	32%	15%
	Rice Lake	21%	24%	33%	21%
	Superior	28%	30%	30%	13%
<i>f</i> .	Working effectively with others				
WITC		38%	36%	21%	5%
	Ashland	48%	38%	14%	0%
	New Richmond	32%	39%	21%	7%
	Rice Lake	34%	39%	20%	7%
	Superior	44%	32%	22%	1%
g.	Learning effectively on your own				
WITC		35%	38%	22%	5%
	Ashland	45%	33%	19%	2%
	New Richmond	28%	41%	26%	5%
	Rice Lake	36%	37%	18%	9%
	Superior	40%	37%	21%	2%
h.	Developing clearer career goals				
WITC		37%	35%	20%	8%
	Ashland	45%	33%	19%	2%
	New Richmond	29%	40%	22%	10%
	Rice Lake	33%	33%	22%	11%

11. How much has your experience at WITC contributed to your knowledge, skills, and personal development in the following areas?	Very Much	Quite a Bit	Some	Very Little			
Superior	46%	32%	17%	5%			
i. Gaining information about career opportunities	i. Gaining information about career opportunities						
WITC	36%	36%	20%	8%			
Ashland	55%	29%	14%	2%			
New Richmond	27%	40%	26%	7%			
Rice Lake	30%	36%	21%	12%			
Superior	45%	33%	16%	7%			

12. This section has three parts. Please answer all three parts, indicating (1) how often you have used the following services during the current academic year, (2) how satisfied you are with the services, and (3) how important the services are to you at WITC.

	FREQUENCY OF USE				
(1) How Often	5 or more times	2-4 times	1 time	Never	
a. Academic advising/planning					
WITC	11%	44%	27%	18%	
Ashland	23%	53%	13%	13%	
New Richmond	4%	41%	26%	28%	
Rice Lake	14%	36%	36%	15%	
Superior	12%	52%	24%	13%	
b. Career counseling					
WITC	4%	17%	18%	60%	
Ashland	5%	34%	20%	41%	
New Richmond	6%	14%	14%	67%	
Rice Lake	3%	17%	24%	56%	
Superior	4%	18%	18%	60%	
c. Job placement assistance					
WITC	3%	10%	11%	76%	
Ashland	2%	12%	24%	61%	
New Richmond	4%	13%	10%	73%	
Rice Lake	2%	5%	9%	84%	
Superior	3%	10%	12%	76%	
d. Peer or other tutoring					
WITC	8%	8%	9%	74%	
Ashland	15%	15%	8%	63%	
New Richmond	9%	7%	10%	74%	
Rice Lake	5%	6%	8%	81%	
Superior	8%	9%	11%	72%	
e. Skill labs (writing, math, etc.)					
WITC	21%	16%	9%	54%	
Ashland	37%	12%	2%	49%	
New Richmond	17%	17%	6%	61%	

	FREQUENCY OF USE				
(1) How Often	5 or more times	2-4 times	1 time	Never	
Rice Lake	19%	13%	12%	56%	
Superior	24%	19%	10%	47%	
f. Child care		,.			
WITC	3%	1%	1%	94%	
Ashland	2%	2%	2%	93%	
New Richmond	3%	1%	1%	94%	
Rice Lake	4%	2%	0%	94%	
Superior	2%	1%	1%	96%	
g. Financial aid advising					
WITC	8%	31%	28%	33%	
Ashland	5%	28%	43%	25%	
New Richmond	3%	29%	24%	46%	
Rice Lake	13%	30%	36%	22%	
Superior	9%	36%	24%	32%	
h. Computer lab		1			
WITC	47%	21%	10%	23%	
Ashland	46%	12%	7%	34%	
New Richmond	47%	20%	8%	25%	
Rice Lake	43%	20%	12%	25%	
Superior	50%	24%	10%	17%	
i. Student organizations	1				
WITC	12%	19%	12%	57%	
Ashland	18%	23%	8%	53%	
New Richmond	12%	12%	10%	65%	
Rice Lake	11%	15%	12%	62%	
Superior	11%	29%	14%	46%	
j. Transfer advising/planning					
WITC	1%	8%	15%	75%	
Ashland	0%	0%	13%	87%	
New Richmond	2%	11%	14%	74%	
Rice Lake	1%	6%	15%	78%	
Superior	1%	9%	18%	72%	
k. Library resources and services					
WITC	28%	27%	15%	29%	
Ashland	29%	22%	10%	39%	
New Richmond	19%	26%	17%	38%	
Rice Lake	27%	32%	16%	25%	
Superior	39%	24%	15%	22%	
I. Services for students with disabilit	ies				
WITC	5%	4%	4%	87%	
Ashland	7%	0%	2%	90%	
New Richmond	2%	4%	4%	90%	
Rice Lake	6%	3%	5%	86%	
Superior	4%	6%	3%	86%	

	FREQUENCY OF USE					
(1) How Often	5 or more times	2-4 times	1 time	Never		
m. Services for active military and veterans						
WITC	1%	3%	2%	93%		
Ashland	0%	2%	2%	95%		
New Richmond	1%	4%	4%	91%		
Rice Lake	2%	3%	1%	94%		
Superior	2%	2%	2%	95%		

	SATISFACTION				
(2) How Satisfied	Very	Some- what	Not at all	N.A.	
a. Academic advising/planning					
WITC	43%	37%	2%	18%	
Ashland	68%	23%	3%	8%	
New Richmond	31%	38%	2%	29%	
Rice Lake	50%	33%	3%	14%	
Superior	45%	41%	2%	12%	
b. Career counseling					
WITC	21%	21%	5%	52%	
Ashland	43%	18%	10%	30%	
New Richmond	17%	20%	6%	57%	
Rice Lake	23%	20%	3%	53%	
Superior	19%	23%	6%	52%	
c. Job placement assistance					
WITC	16%	12%	6%	66%	
Ashland	33%	10%	5%	53%	
New Richmond	16%	14%	7%	63%	
Rice Lake	15%	8%	2%	76%	
Superior	15%	13%	8%	64%	
d. Peer or other tutoring					
WITC	16%	12%	5%	67%	
Ashland	26%	15%	5%	54%	
New Richmond	19%	11%	4%	67%	
Rice Lake	14%	6%	4%	76%	
Superior	13%	17%	7%	63%	
e. Skill labs (writing, math, etc.)					
WITC	25%	21%	4%	50%	
Ashland	40%	15%	3%	43%	
New Richmond	20%	20%	2%	58%	
Rice Lake	27%	16%	5%	52%	
Superior	26%	27%	5%	42%	

f. Child care				
WITC	4%	3%	5%	87%
Ashland	3%	5%	3%	89%

	SATISFACTION				
(2) How Satisfied	Very	Some- what	Not at all	N.A.	
New Richmond	5%	2%	5%	89%	
Rice Lake	6%	3%	5%	86%	
Superior	3%	5%	6%	86%	
g. Financial aid advising			_		
WITC	43%	22%	5%	30%	
Ashland	51%	21%	8%	21%	
New Richmond	33%	19%	7%	42%	
Rice Lake	54%	22%	3%	21%	
Superior	42%	24%	5%	28%	
h. Computer lab					
WITC	57%	19%	3%	22%	
Ashland	58%	8%	5%	30%	
New Richmond	53%	18%	3%	26%	
Rice Lake	56%	17%	3%	24%	
Superior	61%	22%	3%	14%	
<i>i.</i> Student organizations					
WITC	20%	23%	4%	53%	
Ashland	23%	33%	0%	44%	
New Richmond	15%	17%	7%	61%	
Rice Lake	18%	21%	3%	58%	
Superior	26%	28%	3%	43%	
j. Transfer advising/planning					
WITC	12%	12%	6%	70%	
Ashland	0%	11%	8%	82%	
New Richmond	13%	12%	4%	70%	
Rice Lake	13%	11%	4%	73%	
Superior	13%	13%	9%	65%	
k. Library resources and services					
WITC	47%	22%	3%	28%	
Ashland	54%	13%	3%	31%	
New Richmond	35%	26%	3%	36%	
Rice Lake	50%	24%	2%	24%	
Superior	55%	19%	4%	22%	
I. Services for students with disabiliti					
WITC	10%	5%	3%	82%	
Ashland	8%	3%	0%	90%	
New Richmond	6%	6%	4%	85%	
Rice Lake	13%	6%	2%	79%	
Superior	11%	4%	5%	81%	
m. Services for active military and vet					
WITC	6%	4%	4%	86%	
Ashland	3%	5%	8%	85%	
New Richmond	6%	7%	3%	85%	
Rice Lake	9%	3%	4%	84%	
Superior	4%	2%	6%	89%	

(2) How Important	IMPORTANCE		
(3) How Important	Very	Somewhat	Not at all
a. Academic advising/planning			
WITC	61%	31%	8%
Ashland	68%	33%	0%
New Richmond	56%	32%	12%
Rice Lake	65%	26%	9%
Superior	62%	35%	4%
b. Career counseling			
WITC	46%	33%	21%
Ashland	64%	28%	8%
New Richmond	43%	35%	22%
Rice Lake	46%	30%	24%
Superior	46%	33%	21%
c. Job placement assistance			
WITC	45%	27%	27%
Ashland	65%	28%	8%
New Richmond	46%	25%	29%
Rice Lake	41%	26%	33%
Superior	45%	31%	25%
d. Peer or other tutoring			
WITC	37%	32%	31%
Ashland	51%	41%	8%
New Richmond	35%	33%	32%
Rice Lake	35%	26%	39%
Superior	37%	35%	28%
e. Skill labs (writing, math, etc.)			
WITC	42%	33%	25%
Ashland	55%	30%	15%
New Richmond	35%	35%	30%
Rice Lake	48%	26%	26%
Superior	42%	37%	21%
f. Child care			
WITC	29%	17%	54%
Ashland	45%	11%	45%
New Richmond	23%	18%	58%
Rice Lake	31%	13%	56%
Superior	29%	20%	51%
g. Financial aid advising			
WITC	69%	16%	15%
Ashland	74%	18%	8%
New Richmond	57%	20%	23%
Rice Lake	79%	11%	11%
Superior	71%	18%	12%
h. Computer lab			
WITC	64%	23%	14%

(2) How Important	IMPORTANCE				
(3) How Important	Very	Somewhat	Not at all		
Ashland	65%	23%	13%		
New Richmond	63%	21%	16%		
Rice Lake	64%	22%	14%		
Superior	64%	25%	11%		
i. Student organizations					
WITC	27%	39%	34%		
Ashland	26%	49%	26%		
New Richmond	24%	38%	38%		
Rice Lake	30%	32%	38%		
Superior	27%	45%	28%		
j. Transfer advising/planning					
WITC	33%	30%	37%		
Ashland	29%	42%	29%		
New Richmond	34%	30%	36%		
Rice Lake	36%	23%	41%		
Superior	31%	33%	36%		
k. Library resources and services					
WITC	55%	27%	18%		
Ashland	58%	25%	18%		
New Richmond	44%	31%	25%		
Rice Lake	60%	26%	14%		
Superior	63%	24%	13%		
<i>I.</i> Services for students with disabilities					
WITC	48%	15%	38%		
Ashland	59%	10%	31%		
New Richmond	41%	18%	41%		
Rice Lake	53%	9%	38%		
Superior	49%	16%	35%		

(2) How Important	IMPORTANCE			
(3) How Important	Very	Somewhat	Not at all	
m. Services for active military and vetera	ans			
WITC	45%	15%	40%	
Ashland	51%	13%	36%	
New Richmond	41%	20%	39%	
Rice Lake	47%	11%	42%	
Superior	46%	15%	39%	

 During the current academic term at this college, I completed registration before the first class session(s). 	Yes, I was registered for <u>all</u> of my courses before the first class sessions(s)	Mostly; I was registered for <u>most</u> of my courses before the first class session(s)	Partly; I was registered for <u>some</u> of my courses before the first class session(s)	No, I was <u>not</u> registered for <u>any</u> of my courses before the first class session(s)
WITC	95%	3%	<1%	1%
Ashland	90%	7%	0%	2%
New Richmond	97%	2%	1%	1%
Rice Lake	96%	3%	0%	1%
Superior	95%	4%	0%	1%

14. The one response that best describes my experience with <u>orientation</u> when I first came to this college is:	I took part in an online orientation prior to the beginning of classes	orientation prior to the beginning	I enrolled in an orientation course as part of my course schedule during my first academic term	I was not aware of a college orientation	l was unable to participate in orientation due to scheduling or other issues
WITC	17%	60%	3%	5%	16%
Ashland	12%	71%	0%	0%	17%
New Richmond	16%	58%	3%	6%	16%
Rice Lake	18%	62%	1%	5%	14%
Superior	16%	57%	6%	4%	16%

15. During my first academic year at this college, I participated in a <u>first-year experience</u> program.	Yes	No
WITC	14%	86%
Ashland	26%	74%
New Richmond	18%	82%
Rice Lake	9%	91%
Superior	11%	89%

16. During my first academic year at this college, I participated in an <u>organized learning community</u> (a formal program in which groups of students take two or more classes together).	Yes	No
WITC	21%	79%
Ashland	43%	57%
New Richmond	22%	78%
Rice Lake	16%	84%
Superior	18%	82%

17. During my first academic year at this college, I participated in a <u>student success course</u> (a course that teaches the skills needed to succeed in college).	Yes	No
WITC	15%	85%
Ashland	14%	86%
New Richmond	17%	83%
Rice Lake	13%	87%
Superior	15%	85%

 I was <u>told</u> that I should enroll in a developmental/remedial course (also referred to as Basic Skills, College Prep, etc.) in my first academic term at this college, and I 	Did enroll in <u>more than</u> <u>one</u> of these courses	Did enroll in <u>one</u> of these courses	Did not enroll in any of these courses	N.A.
WITC	6%	14%	23%	57%
Ashland	5%	19%	17%	60%
New Richmond	5%	13%	21%	60%
Rice Lake	5%	14%	28%	53%
Superior	8%	14%	22%	56%

19. During the current academic term at this college, my instructors clearly explained a class attendance policy that specified how many classes I could miss without penalty.	<u>All</u> of my instructors explained a class attendance policy	<u>Most</u> of my instructors explained a class attendance policy	Some of my instructors explained a class attendance policy	None of my instructors explained a class attendance policy
WITC	80%	10%	7%	3%
Ashland	76%	12%	10%	2%
New Richmond	74%	13%	9%	4%
Rice Lake	80%	10%	6%	4%
Superior	86%	7%	5%	2%

20. Before the end of my first academic term at this college, an advisor helped me develop an academic plan (a personalized plan with a defined sequence of courses for completing a college certificate or degree and/or for transferring to a 4-year college or university).	Yes	No	I'm still in my first term; I have not yet developed an academic plan
WITC	42%	34%	24%
Ashland	40%	45%	14%
New Richmond	37%	38%	25%
Rice Lake	51%	30%	20%
Superior	40%	31%	28%

21. Someone at this college contacts me if I am struggling with my studies to help me get the assistance I need.	Yes	No	N.A.
WITC	33%	29%	39%
Ashland	33%	24%	43%
New Richmond	26%	34%	41%
Rice Lake	41%	27%	32%
Superior	32%	27%	41%

22. During the current academic year at this college, I participated in supplemental instruction/supplemental learning (extra class sessions with the instructor or an experienced student).	Never	Less than 1 time a week	1 to 2 times a week	3 to 4 times a week	More than 4 times a week
WITC	80%	11%	7%	1%	1%
Ashland	74%	12%	10%	2%	2%
New Richmond	78%	11%	9%	0%	2%
Rice Lake	84%	9%	6%	1%	0%
Superior	80%	13%	6%	1%	0%

23.	How likely is it that the following issues would cause you to withdraw from class or from WITC?	Very likely	Likely	Some- what likely	Not likely
а.	Working full-time				
WITC		17%	15%	20%	48%
	Ashland	14%	21%	17%	48%
	New Richmond	15%	16%	21%	49%
	Rice Lake	18%	15%	21%	47%
	Superior	19%	13%	20%	48%
b.	Caring for dependents				
WITC		9%	14%	22%	55%
	Ashland	7%	10%	17%	66%
	New Richmond	7%	14%	21%	59%
	Rice Lake	10%	20%	25%	45%
	Superior	10%	11%	23%	56%
С.	Academically unprepared				
WITC		7%	8%	19%	66%
	Ashland	10%	10%	10%	71%
	New Richmond	4%	5%	17%	75%
	Rice Lake	10%	11%	20%	60%
	Superior	6%	8%	23%	63%
d.	Lack of finances				
WITC		25%	16%	23%	36%
	Ashland	40%	14%	10%	36%
	New Richmond	17%	12%	25%	45%
	Rice Lake	29%	23%	21%	27%
	Superior	26%	14%	25%	35%
е.	Transfer to a 4-year college or university				
WITC		8%	8%	15%	68%
	Ashland	7%	7%	19%	67%
	New Richmond	8%	7%	14%	72%
	Rice Lake	10%	8%	20%	62%
	Superior	6%	10%	13%	71%

24. How supportive are your friends of your attending WITC?	Extremely	Quite a bit	Somewhat	Not very
WITC	57%	31%	10%	2%
Ashland	52%	33%	7%	7%
New Richmond	54%	33%	9%	3%
Rice Lake	63%	25%	11%	1%
Superior	57%	32%	9%	1%

25.	How supportive is your immediate family of your attending WITC?	Extremely	Quite a bit	Somewhat	Not Very
WITC		74%	20%	5%	1%
	Ashland	79%	12%	5%	5%
	New Richmond	72%	22%	4%	2%
	Rice Lake	76%	18%	5%	1%
	Superior	73%	21%	5%	1%

26.	Indicate which of the following are your	Yes	No
	reasons/goals for attending WITC.	103	110
а.	Complete a certificate program		
WITC		66%	34%
	Ashland	74%	26%
	New Richmond	64%	36%
	Rice Lake	65%	35%
	Superior	66%	34%
b.	Obtain an associate degree		
WITC		72%	28%
	Ashland	56%	44%
	New Richmond	72%	28%
	Rice Lake	80%	20%
	Superior	67%	33%
С.	Transfer to a 4-year college or university		
WITC		32%	68%
	Ashland	24%	76%
	New Richmond	35%	65%
	Rice Lake	30%	70%
	Superior	33%	67%
d.	Obtain or update job-related skills		
WITC)	74%	26%
	Ashland	79%	21%
	New Richmond	73%	27%
	Rice Lake	71%	29%
	Superior	77%	23%
е.	Change careers	· · · ·	
WITC		44%	56%
	Ashland	52%	48%
	New Richmond	42%	58%
	Rice Lake	44%	56%
	Superior	44%	56%
f.	Self-improvement/personal enjoyment		
WITC		73%	27%
	Ashland	79%	21%
	New Richmond	70%	30%
	Rice Lake	70%	30%
	Superior	76%	24%

27.	Indicate which of the following are sources	Major	Minor	Not a
	you use to pay your tuition at WITC.	source	source	source
a.	My own income/savings			
WITC		36%	41%	23%
	Ashland	34%	32%	34%
	New Richmond	44%	36%	21%
	Rice Lake	35%	37%	29%
	Superior	31%	50%	18%
b.	Income/savings from family			
WITC		15%	20%	66%
	Ashland	15%	12%	73%
	New Richmond	18%	18%	64%
	Rice Lake	12%	18%	70%
	Superior	13%	24%	63%
С.	Employer contributions			
WITC		5%	7%	88%
	Ashland	2%	0%	98%
	New Richmond	7%	7%	86%
	Rice Lake	2%	6%	92%
	Superior	6%	8%	86%
d.	Active military or veteran benefits			
WITC		6%	2%	92%
	Ashland	7%	2%	90%
	New Richmond	8%	1%	91%
	Rice Lake	5%	2%	93%
	Superior	4%	2%	94%
е.	Grants			
WITC		41%	13%	46%
	Ashland	51%	10%	39%
	New Richmond	31%	15%	55%
	Rice Lake	49%	13%	37%
	Superior	42%	12%	46%
f.	Scholarships			
WITC		17%	25%	58%
	Ashland	22%	17%	61%
	New Richmond	14%	26%	60%
	Rice Lake	20%	21%	59%
	Superior	18%	28%	54%
g.	Student loans (bank, etc.)			
WITC		47%	10%	43%
	Ashland	44%	7%	49%
	New Richmond	41%	8%	51%
	Rice Lake	46%	14%	40%
	Superior	54%	10%	35%
h.	Public assistance			
WITC	· · · ·	5%	5%	91%
	Ashland	5%	0%	95%

27.	Indicate which of the following are sources	Major	Minor	Not a
	you use to pay your tuition at WITC.	source	source	source
	New Richmond	5%	4%	91%
	Rice Lake	6%	6%	88%
	Superior	3%	5%	92%

28. When do you plan to take classes at WITC again?	I will accomplish my goal(s) during this academic term and will not be returning	l have no current plan to return	Within the next 12 months	Uncertain
WITC	17%	8%	57%	18%
Ashland	12%	10%	39%	39%
New Richmond	18%	7%	60%	15%
Rice Lake	13%	8%	68%	11%
Superior	19%	10%	49%	22%

29. At WITC, in what range is your overall college grade point average (GPA)?	A	В	С	D- or lower	l do not have a GPA at WITC
WITC	40%	49%	8%	1%	2%
Ashland	33%	52%	10%	5%	0%
New Richmond	47%	44%	6%	1%	2%
Rice Lake	39%	50%	9%	0%	3%
Superior	36%	52%	9%	2%	1%

30. In what range was your overall <u>high school</u> grade point average (GPA)?	A	В	С	D- or lower	l do not remember
WITC	21%	43%	25%	4%	6%
Ashland	19%	31%	26%	12%	12%
New Richmond	18%	44%	29%	4%	4%
Rice Lake	24%	45%	22%	2%	7%
Superior	22%	43%	25%	4%	6%

31. When do you most frequently take classes at WITC?	Day Classes (morning or afternoon)	Evening classes	Weekend classes
WITC	96%	4%	0%
Ashland	98%	2%	0%
New Richmond	93%	7%	0%
Rice Lake	97%	3%	0%
Superior	97%	3%	0%

32.	During the current academic term, how many classes are you taking	None	1	2	3	4	5 or more
a.	Face-to-face (a class in which all in	nstruction	is face-	to-face	in a cla	ssroom)
WITC		<1%	8%	16%	17%	27%	31%
	Ashland	2%	2%	10%	2%	19%	64%
	New Richmond	1%	11%	18%	16%	18%	36%
	Rice Lake	0%	10%	24%	16%	28%	22%
	Superior	<1%	5%	10%	23%	35%	26%
b.	Online (a class in chich all instructi	on is onlin	e)				
WITC		73%	15%	7%	3%	1%	1%
	Ashland	69%	13%	13%	3%	0%	3%
	New Richmond	70%	13%	8%	5%	2%	1%
	Rice Lake	72%	14%	9%	3%	1%	2%
	Superior	77%	18%	3%	1%	0%	0%
С.	Hybrid (a class that is a mixture of	face-to-fa	ce and	online	instruct	ion)	
WITC		73%	17%	4%	2%	2%	2%
	Ashland	81%	3%	3%	8%	0%	5%
	New Richmond	78%	13%	5%	1%	2%	1%
	Rice Lake	69%	21%	4%	2%	1%	4%
	Superior	70%	21%	5%	2%	3%	0%

33. How many <u>total</u> credit hours have you earned at WITC, not counting the courses you are currently taking this academic term?	None	1-14 credits	15-29 credits	30-44 credits	45-60 credits	Over 60 credits
WITC	9%	32%	27%	15%	10%	7%
Ashland	8%	23%	33%	23%	10%	5%
New Richmond	11%	38%	27%	10%	8%	6%
Rice Lake	13%	31%	28%	15%	7%	6%
Superior	6%	30%	25%	18%	14%	7%

34. How many <u>total</u> academic terms have you been enrolled at this college?	This is my first academic term	This is my second academic term	This is my third or fourth academic term	This is my fifth or sixth academic term	I have been enrolled more than six academic terms
WITC	22%	40%	29%	7%	2%
Ashland	12%	38%	38%	7%	5%
New Richmond	25%	43%	25%	5%	4%
Rice Lake	23%	42%	27%	8%	1%
Superior	21%	34%	33%	10%	1%

35. Would you recommend this college to a friend or family member?	Yes	No
WITC	97%	3%
Ashland	100%	0%
New Richmond	96%	4%
Rice Lake	98%	2%
Superior	98%	2%

36. How would you evaluate your overall educational experience at WITC?	Excellent	Good	Fair	Poor
WITC	54%	40%	5%	<1%
Ashland	64%	33%	2%	0%
New Richmond	52%	41%	5%	1%
Rice Lake	50%	43%	7%	0%
Superior	58%	38%	4%	0%

37. Do you have children who live with you and depend on you for their care?	Yes	No
WITC	25%	75%
Ashland	24%	76%
New Richmond	23%	77%
Rice Lake	29%	71%
Superior	25%	75%

38. Mark your age gr	oup. Under	18-	20-	22-	25-	30-	40-	50-	65+
	18	19	21	24	29	39	49	64	05+
WITC	0%	27%	21%	15%	15%	14%	6%	2%	<1%
Ashland	0%	29%	17%	12%	17%	19%	7%	0%	0%
New Richmond	0%	29%	24%	15%	12%	13%	5%	4%	0%
Rice Lake	0%	25%	22%	19%	12%	16%	5%	2%	0%
Superior	0%	26%	20%	12%	19%	13%	8%	1%	<1%

39. Your gender identity:	Man	Woman	Other	I prefer not to respond
WITC	45%	54%	<1%	1%
Ashland	71%	29%	0%	0%
New Richmond	53%	45%	1%	2%
Rice Lake	25%	73%	1%	1%
Superior	48%	51%	0%	1%

40. Are you married?	Yes	No
WITC	17%	83%
Ashland	19%	81%
New Richmond	15%	85%
Rice Lake	19%	81%
Superior	17%	83%

41. Is English your native (first) language?	Yes	No
WITC	97%	3%
Ashland	98%	2%
New Richmond	98%	2%
Rice Lake	95%	5%
Superior	97%	3%

42. Are you a current or former member of the U.S. Armed Forces, Reserves, or National Guard?	Yes	No
WITC	6%	94%
Ashland	5%	95%
New Richmond	7%	94%
Rice Lake	5%	95%
Superior	5%	95%

43.	Are you an international student or non-resident alien?	Yes	No
WITC		<1%	100%
	Ashland	0%	100%
	New Richmond	1%	99%
	Rice Lake	0%	100%
	Superior	<1%	100%

44.	Are you a student-athlete on a team sponsored by WITC's athletics department?	Yes	No
WITC	;	1%	99%
	Ashland	0%	100%
	New Richmond	1%	99%
	Rice Lake	1%	99%
	Superior	<1%	100%

45.	What is your racial or ethnic identification?	American Indian or Alaska Native	Asian	Black or African American	Hispanic or Latino	Native Hawaiian	Pacific Islander (non- Native Hawaiian)	White	Other	l prefer not to respond
WITC		4%	2%	1%	1%	<1%	<1%	92%	1%	2%
	Ashland	19%	0%	5%	2%	0%	0%	81%	0%	0%
	New Richmond	2%	4%	1%	1%	1%	1%	94%	1%	1%
	Rice Lake	2%	0%	1%	2%	0%	1%	92%	2%	1%
	Superior	4%	1%	1%	0%	0%	0%	94%	0%	3%

46. What is the highest academic credential you have earned?	None	GED	High school diploma	Vocational/ technical certificate	Associate's degree	Bachelor's degree	Master's/ doctoral/ profes- sional degree
WITC	1%	5%	67%	18%	5%	5%	<1%
Ashland	2%	12%	52%	26%	2%	5%	0%
New Richmond	2%	4%	68%	17%	4%	4%	0%
Rice Lake	0%	3%	69%	19%	5%	2%	1%
Superior	0%	4%	65%	16%	7%	7%	0%

47. Who in your family has attended at least some college?	Mother	Father	Brother/ Sister	Child	Spouse/ Partner	Legal Guardian	No one
WITC	62%	50%	54%	3%	17%	<1%	10%
Ashland	69%	50%	60%	2%	33%	0%	5%
New Richmond	65%	56%	54%	3%	13%	1%	6%
Rice Lake	55%	44%	54%	3%	14%	0%	16%
Superior	62%	48%	53%	4%	21%	<1%	10%

WTCS Consortium 2017 Special Focus Questions

 Since your first academic term at WITC, have you met (in person or online) with an academic advisor before registering for classes each term? 	Yes, before every academic term	Yes, before some academic terms, but not all	No
WITC	44%	30%	26%
Ashland	54%	24%	22%
New Richmond	38%	30%	33%
Rice Lake	45%	30%	24%
Superior	48%	32%	20%

2. Prior to registering for classes before this academic term at WITC, were you required to meet (in person or online) with an academic advisor?	Yes	No
WITC	48%	53%
Ashland	60%	40%
New Richmond	37%	63%
Rice Lake	49%	51%
Superior	54%	46%

3. During this academic term at WITC, how many times have you met (in person or online) with an academic advisor?	None	Once	Twice	More than twice
WITC	27%	30%	20%	24%
Ashland	10%	24%	22%	44%
New Richmond	34%	31%	19%	18%
Rice Lake	27%	35%	19%	18%
Superior	23%	25%	21%	30%

4. During this academic term at WITC, if you have met (in person or online) with an academic advisor more than once, did you meet with the same academic advisor each time?	Yes	No	I have only met with an academic advisor once this academic term at WITC	I have not met with an academic advisor during this academic term at WITC
WITC	38%	19%	23%	20%
Ashland	63%	12%	20%	5%
New Richmond	31%	18%	25%	27%
Rice Lake	35%	17%	27%	21%
Superior	43%	23%	19%	15%

5. During your most recent meeting (in person or online) with an academic advisor during this academic term at WITC, he or she discussed when your next advising session should be.	Yes	No	I have not met with an academic advisor during this academic term at WITC
WITC	25%	51%	24%
Ashland	34%	61%	5%
New Richmond	17%	49%	34%
Rice Lake	22%	54%	24%
Superior	32%	49%	19%

 I review progress toward my academic goals at WITC each time I meet (in person or online) with an academic advisor. 	Strongly agree	Agree	Disagree	Strongly disagree	I have not met with an academic advisor at WITC
WITC	25%	45%	10%	4%	17%
Ashland	60%	30%	0%	5%	5%
New Richmond	13%	46%	12%	5%	25%
Rice Lake	27%	42%	10%	4%	17%
Superior	29%	49%	9%	3%	10%

7. The first time I met with an academic advisor at WITC was	In person, one-on-one	In person, in a group setting	Online	I have not met (in person or online) with an academic advisor at WITC
WITC	78%	9%	2%	12%
Ashland	80%	15%	0%	5%
New Richmond	70%	9%	3%	19%
Rice Lake	81%	7%	1%	11%
Superior	83%	9%	1%	7%

 How long did your first academic advising session at WITC last? 	15 minutes or less	16-30 minutes	More than 30 minutes	l do not remember	I have not met (in person or online) with an academic advisor at WITC
WITC	30%	38%	13%	8%	11%
Ashland	44%	29%	12%	7%	7%
New Richmond	32%	36%	8%	7%	18%
Rice Lake	25%	36%	19%	10%	10%
Superior	30%	42%	13%	9%	6%

9. If you were told you needed to take a developmental education class at WITC, did an academic advisor clearly explain why?	Yes	No	I was not told I needed to take developmental education classes at WITC	I have not met (in person or online) with an academic advisor at WITC
WITC	18%	8%	62%	12%
Ashland	15%	10%	70%	5%
New Richmond	13%	9%	59%	20%
Rice Lake	21%	9%	61%	9%
Superior	21%	6%	65%	8%

10. Has an academic advisor at WITC helped you select a program, major, or pathway of study?	Yes, prior to starting classes my first academic term at WITC	Yes, but after classes began my first academic term at WITC	No	I have not met (in person or online) with an academic advisor at WITC
WITC	33%	7%	49%	11%
Ashland	35%	18%	40%	8%
New Richmond	25%	7%	50%	18%
Rice Lake	36%	4%	51%	9%
Superior	37%	9%	48%	6%

11. Prior to meeting (in person or online) with an academic advisor at WITC, I knew what I wanted my major to be.	Strongly agree	Agree	Disagree	Strongly disagree	I have not met with an academic advisor at WITC
WITC	59%	22%	6%	3%	11%
Ashland	54%	32%	7%	0%	7%
New Richmond	52%	18%	9%	5%	17%
Rice Lake	64%	21%	3%	2%	11%
Superior	63%	25%	5%	2%	5%

12. After first meeting (in person or online) with an academic advisor at WITC, my understanding of how long it would take to complete my academic goals	Changed to a shorter amount of time	Changed to a longer amount of time	Did not change	l do not remember	I have not met with an academic advisor at WITC
WITC	8%	21%	50%	9%	12%
Ashland	5%	22%	68%	0%	5%
New Richmond	7%	15%	50%	10%	19%
Rice Lake	7%	28%	43%	10%	12%
Superior	11%	20%	52%	11%	7%

 An academic advisor at WITC has clearly explained to me which classes I need to take in order to reach my academic goals. 	Strongly agree	Agree	Disagree	Strongly disagree	I have not met (in person or online) with an academic advisor at WITC
WITC	50%	32%	4%	2%	12%
Ashland	63%	29%	2%	0%	5%
New Richmond	39%	33%	6%	2%	20%
Rice Lake	53%	31%	5%	1%	11%
Superior	57%	31%	3%	3%	7%

14. At WITC, an academic advisor has provided me with information about academic support services (tutoring services, writing center, math skill lab, etc.)	Strongly agree	Agree	Disagree	Strongly disagree	I have not met (in person or online) with an academic advisor at WITC
WITC	36%	40%	9%	3%	12%
Ashland	46%	39%	2%	5%	7%
New Richmond	27%	44%	7%	4%	19%
Rice Lake	43%	34%	9%	2%	12%
Superior	37%	40%	13%	4%	7%

15. An academic advisor at WITC has talked with me about my commitments outside of school (work, children, dependents, etc.) to help me figure out how many courses to take.	Strongly agree	Agree	Disagree	Strongly disagree	I have not met (in person or online) with an academic advisor at WITC
WITC	20%	36%	23%	7%	13%
Ashland	24%	59%	10%	2%	5%
New Richmond	13%	31%	27%	8%	21%
Rice Lake	22%	35%	25%	5%	12%
Superior	25%	38%	22%	7%	8%

16. At WITC, an academic advisor has discussed my career interests with me.	Strongly agree	Agree	Disagree	Strongly disagree
WITC	30%	45%	16%	8%
Ashland	43%	50%	8%	0%
New Richmond	23%	42%	19%	16%
Rice Lake	32%	46%	16%	7%
Superior	32%	47%	16%	5%

17. At WITC, an academic advisor has discussed with me regional employment opportunities based on my career interests.	Strongly agree	Agree	Disagree	Strongly disagree	I have not discussed employment opportunities with an academic advisor at WITC
WITC	18%	28%	26%	5%	22%
Ashland	34%	39%	10%	2%	15%
New Richmond	14%	25%	24%	8%	28%
Rice Lake	13%	29%	33%	3%	22%
Superior	22%	28%	26%	6%	18%

18. At WITC, what has been your main source of academic advising (help with academic goal-setting, planning, course recommendations, graduation requirements, etc.)?	Instructors	Academic advisors (not instructors)	Friends, family, or other students	College website	Other college materials
WITC	61%	16%	18%	4%	2%
Ashland	88%	5%	5%	3%	0%
New Richmond	57%	11%	24%	4%	4%
Rice Lake	53%	21%	19%	5%	2%
Superior	67%	17%	13%	3%	0%

19. Has an academic advisor come to one of your classes at WITC to speak with you about your academic goals and planning?	Yes	No	l do not know
WITC	29%	54%	17%
Ashland	60%	33%	8%
New Richmond	25%	54%	20%
Rice Lake	26%	58%	16%
Superior	30%	55%	15%

20. Have any of your instructors at WITC recommended that you meet (in person or online) with an academic advisor?	Yes	No
WITC	31%	69%
Ashland	51%	49%
New Richmond	26%	74%
Rice Lake	31%	69%
Superior	31%	69%

Appendix D

Appendix D - 2017 CCSSE Survey Results by Comparison Groups Weighted Scores based on Student Enrollment Status (full-time/part-time)

1. Did you begin college at WITC or elsewhere?	Started Here	Started Elsewhere
WITC	68%	32%
Small College Cohort	72%	28%
National	71%	29%

2. Thinking about this current academic term, how would you characterize your enrollment at this college?	Full-time	Less than Full-time					
WITC	81%	19%					
Small College Cohort - CCSSE does not provide data for this question.							
National - CCSSE does not provide data for this question.							

3.Have you taken this survey in another class this term?CCSSE does not provide weighted scores for this question.

4. In your experiences at WITC during the current academic year, about how often have you done each of the following?	Very Often	Often	Some- times	Never				
a. Asked questions in class or contributed to class	ss discus	sions						
WITC	46% 30% 23%							
Small College Cohort	33%	37%	28%	2%				
National	31%	36%	31%	3%				
b. Made a class presentation								
WITC	16%	30%	43%	11%				
Small College Cohort	10%	23%	40%	27%				
National	11%	24%	40%	25%				
c. Prepared two or more drafts of a paper or ass	signment i	before tur	rning it in					
WITC	16%	30%	36%	18%				
Small College Cohort	20%	29%	30%	21%				
National	21%	30%	30%	20%				
d. Worked on a paper or project that required int various sources	tegrating	ideas or i	nformatio	n from				
WITC	31%	41%	24%	4%				
Small College Cohort	28%	37%	26%	10%				
National	29%	38%	25%	9%				
e. Come to class without completing readings or	^r assignm	ents						
WITC	5%	9%	45%	41%				
Small College Cohort	4%	10%	51%	36%				
National	4%	10%	52%	34%				
f. Worked with other students on projects during	g class							
WITC	25%	35%	33%	7%				

4. In your experiences at WITC during the				
current academic year, about how often	Very	Often	Some-	Never
have you done each of the following?	Often		times	
Small College Cohort	19%	34%	36%	11%
National	18%	35%	37%	11%
g. Worked with classmates outside of class to pr	epare cla			
WITC ,	11%	18%	43%	28%
Small College Cohort	9%	18%	37%	36%
National	8%	18%	38%	36%
h. Tutored or taught other students (paid or volu				
WITC	3%	5%	20%	72%
Small College Cohort	3%	6%	19%	72%
National	3%	5%	19%	73%
<i>i.</i> Participated in a community-based project as				1070
WITC	<u>a part or</u> 3%	5%	17%	76%
Small College Cohort	3%	6%	19%	70%
National	3%	6%	17%	74%
j. Used e-mail to communicate with an instructo		070	1770	1 4 70
yirc	38%	33%	22%	8%
Small College Cohort	35%	31%	22 %	6%
National	35%	31%	21 %	6%
		32 /0	20 /0	0 70
<i>k.</i> Discussed grades or assignments with an inst WITC	23%	36%	35%	5%
	23%	33%	35%	<u> </u>
Small College Cohort				
National	<u>21%</u>	31%	39%	9%
I. Talked about career plans with an instructor o		220/	4.40/	210/
WITC	14%	22%	44%	21%
Small College Cohort	13%	24%	42%	21%
National	12%	22%	42%	24%
m. Discussed ideas from your readings or classe				
WITC	5%	12%	40%	42%
Small College Cohort	7%	14%	39%	41%
National	6%	13%	37%	44%
n. Received prompt feedback (written or oral) fro				
WITC	31%	45%	21%	3%
Small College Cohort	23%	40%	30%	6%
National	23%	40%	31%	7%
o. Worked harder than you thought you could to expectations	meet an	instructor	r's standa	rds or
WITC	19%	38%	36%	7%
Small College Cohort	19%	36%	36%	9%
National	18%	35%	37%	10%
p. Worked with instructors on activities other that	n course			
WITC	4%	10%	30%	56%
Small College Cohort	4%	10%	25%	61%
National	4%	8%	23%	66%
	170	070	2070	5070

4. In your experiences at WITC during the current academic year, about how often have you done each of the following?	Very Often	Often	Some- times	Never	
q. Discussed ideas from your readings or classes with others outside of					
(students, family members, co-workers, etc.)					
WITC	20%	32%	38%	10%	
Small College Cohort	19%	30%	37%	14%	
National	19% 29%				
r. Had serious conversations with students who	differ from	n you			
WITC	9%	23%	40%	28%	
Small College Cohort	10%	19%	41%	30%	
National	9%	19%	40%	32%	
s. Skipped class					
WITC	1%	3%	35%	61%	
Small College Cohort	2%	4%	38%	56%	
National	2%	4%	41%	53%	

5. During the current academic year, how much has your coursework at WITC emphasized the following mental activities?	Very Much	Quite A Bit	Some	Very Little
a. Memorizing facts, ideas, or methods from you repeat them in pretty much the same form	r courses	and read	dings so y	ou can
WITC	28%	36%	30%	7%
Small College Cohort	26%	38%	29%	7%
National	26%	38%	28%	7%
b. Analyzing the basic elements of an idea, expe				
WITC	32%	41%	24%	4%
Small College Cohort	25%	43%	28%	4%
National	26%	43%	26%	4%
c. Forming a new idea or understanding from va	rious pied		ormation	
WITC	28%	44%	26%	2%
Small College Cohort	25%	42%	28%	5%
National	26%	42%	27%	5%
d. Making judgments about the value or soundne methods	ess of info	ormation,	argumen	ts, or
WITC	19%	38%	31%	12%
Small College Cohort	20%	35%	34%	10%
National	20%	35%	33%	11%
e. Applying theories or concepts to practical prol	blems or i	in new sit	uations	
WITC	34%	36%	26%	5%
Small College Cohort	24%	36%	31%	8%
National	24%	36%	31%	9%
f. Using information you have read or heard to p	perform a	new skill		
WITC	39%	32%	25%	3%
Small College Cohort	30%	36%	27%	7%
National	29%	36%	27%	8%

6. During the current academic year,how much reading and writing have you done at WITC?	None	1 to 4	5 to 10	11 to 20	More than 20	
a. Number of assigned textbooks, manuals, books, or packets of course readings						
WITC	2%	28%	28%	18%	25%	
Small College Cohort	3%	36%	29%	16%	16%	
National	2%	37%	30%	17%	15%	
b. Number of books read on your own (not academic enrichment	assigned) for per	sonal er	njoymen	t or	
WITC	41%	39%	11%	4%	4%	
Small College Cohort	38%	42%	11%	4%	4%	
National	36%	44%	12%	5%	4%	
c. Number of written papers or reports of al	ny length					
WITC	7%	33%	28%	20%	13%	
Small College Cohort	11%	32%	31%	17%	9%	
National	10%	32%	32%	17%	9%	

7. Mark the box that best represents	Extremely Challenging					y Easy	
the extent to which your examinations during the current academic year have challenged you to do your best work at WITC.	7	6	5	4	3	2	1
WITC	11%	24%	36%	21%	5%	2%	<1%
Small College Cohort	11%	21%	34%	25%	6%	2%	1%
National	9%	20%	35%	26%	7%	2%	1%

8. Which of the following have you done, or are you currently doing at WITC?	Yes	No				
a. Internship, field experience, co-op experience, or clinical	assignment					
WITC	33%	67%				
Small College Cohort	22%	78%				
National	17%	83%				
b. An English course taught specifically for students whose English (ESL, ESOL)	first languag	e is not				
WITC	4%	96%				
Small College Cohort	5%	95%				
National	6%	94%				
c. Developmental/remedial reading course (also referred to College Prep, etc.)	as Basic Ski	lls,				
WITC	15%	85%				
Small College Cohort	17%	83%				
National	18%	82%				
d. Developmental/remedial writing course (also referred to as Basic Skills, College Prep, etc.)						
WITC	24%	76%				

8. Which of the following have you done, or are you currently doing at WITC?	Yes	No
Small College Cohort	19%	81%
National	20%	80%
e. Developmental/remedial math course (also referred to as Prep, etc.)	s Basic Skills	, College
WITC	22%	78%
Small College Cohort	28%	72%
National	29%	71%
f. Honors course		
WITC	3%	97%
Small College Cohort	6%	94%
National	6%	94%

9. How much does WITC emphasize the following?	Very Much	Quite a Bit	Some	Very Little
a. Encouraging you to spend significant amount	ts of time	studying		
WITC	33%	37%	27%	4%
Small College Cohort	32%	43%	22%	4%
National	32%	43%	22%	4%
b. Providing the support you need to help you su	ucceed at	this colle	ge	
WITC	46%	40%	11%	2%
Small College Cohort	35%	41%	20%	4%
National	34%	41%	21%	4%
c. Encouraging contact among students from dia or ethnic backgrounds	fferent ec	onomic, so	ocial, and	d racial
WITC	25%	28%	33%	14%
Small College Cohort	22%	32%	32%	14%
National	23%	32%	30%	15%
d. Helping you cope with your non-academic res	sponsibilit	ties (work,	family, e	etc.)
WITC	12%	24%	39%	25%
Small College Cohort	11%	20%	35%	34%
National	10%	19%	34%	36%
e. Providing the support you need to thrive social	ally			
WITC	14%	34%	36%	17%
Small College Cohort	13%	26%	38%	23%
National	12%	24%	38%	25%
f. Providing the financial support you need to at	ford your	education	1	
WITC	29%	31%	26%	14%
Small College Cohort	26%	28%	27%	19%
National	25%	27%	27%	22%

10. About how many hours do you			Hours I	Per Wee	ek	
spend in a typical 7-day week doing each of the following?	None	1-5	6-10	11- 20	21- 30	More than 30
a. Preparing for class (studying, reading,	writing,	rehea	rsing, a	loing ho	mework	<i>, etc.)</i>
WITC	2%	38%	27%	19%	8%	6%
Small College Cohort	2%	40%	29%	18%	7%	4%
National	2%	40%	30%	18%	7%	4%
b. Working for pay						
WITC	12%	7%	7%	18%	25%	31%
Small College Cohort	24%	7%	9%	14%	18%	29%
National	22%	6%	8%	14%	20%	30%
c. Participating in college-sponsored acti student government, intercollegiate or	•	•		•	: publica	tions,
WITC	77%	20%	1%	1%	<1%	<1%
Small College Cohort	75%	17%	4%	2%	1%	1%
National	79%	14%	3%	2%	1%	1%
d. Providing care for dependents living w	ith you	(parent	s, chila	lren, sp	ouse, et	c.)
WITC	45%	15%	8%	5%	3%	24%
Small College Cohort	47%	15%	8%	5%	4%	21%
National	48%	16%	8%	6%	4%	18%
e. Commuting to and from classes						
WITC	7%	68%	18%	5%	1%	2%
Small College Cohort	9%	66%	16%	5%	2%	2%
National	7%	68%	16%	5%	2%	2%

11. How much has your experience at WITC contributed to your knowledge, skills, and personal development in the following areas?	Very Much	Quite a Bit	Some	Very Little
a. Acquiring job or work-related knowledge and	skills			
WITC	36%	34%	18%	13%
Small College Cohort	25%	28%	29%	18%
National	21%	27%	30%	22%
b. Writing clearly and effectively				
WITC	21%	37%	26%	16%
Small College Cohort	23%	37%	29%	11%
National	23%	37%	29%	11%
c. Speaking clearly and effectively				
WITC	24%	35%	29%	13%
Small College Cohort	22%	35%	30%	13%
National	22%	35%	30%	14%
d. Thinking critically and analytically				
WITC	29%	46%	19%	6%
Small College Cohort	30%	41%	22%	6%
National	30%	41%	23%	6%

11. How much has your experience at WITC contributed to your knowledge, skills, and personal development in the following areas?	Very Much	Quite a Bit	Some	Very Little
e. Solving numerical problems				
WITC	20%	27%	34%	20%
Small College Cohort	22%	33%	29%	16%
National	22%	33%	29%	16%
f. Working effectively with others				
WITC	32%	37%	25%	6%
Small College Cohort	27%	37%	27%	9%
National	26%	36%	28%	10%
g. Learning effectively on your own				
WITC	31%	39%	24%	7%
Small College Cohort	32%	39%	22%	6%
National	31%	39%	23%	7%
h. Developing clearer career goals				
WITC	32%	33%	23%	12%
Small College Cohort	29%	32%	26%	14%
National	27%	31%	27%	16%
i. Gaining information about career opportunitie	s			
WITC	29%	38%	20%	13%
Small College Cohort	25%	29%	28%	18%
National	23%	28%	29%	20%

12. This section has three parts. Please answer all three parts, indicating (1) <u>how</u> <u>often</u> you have used the following services during the current academic year, (2) <u>how satisfied</u> you are with the services, and (3) <u>how important</u> the services are to you at WITC.

		FREQUEN	CY OF USE	
(1) How Often	5 or more times	2-4 times	1 time	Never
a. Academic advising/planning				
WITC	9%	42%	29%	20%
Small College Cohort	14%	49%	23%	14%
National	13%	46%	25%	16%
b. Career counseling				
WITC	3%	13%	22%	61%
Small College Cohort	4%	15%	17%	65%
National	3%	15%	17%	65%
c. Job placement assistance				
WITC	1%	7%	8%	84%
Small College Cohort	2%	5%	7%	87%
National	1%	4%	6%	88%
d. Peer or other tutoring				
WITC	7%	8%	8%	78%

		FREQUEN	CY OF USE	
(1) How Often	5 or more times	2-4 times	1 time	Never
Small College Cohort	10%	14%	11%	65%
National	11%	14%	11%	64%
e. Skill labs (writing, math, etc.)				
WITC	17%	15%	9%	59%
Small College Cohort	18%	16%	10%	56%
National	16%	16%	11%	58%
f. Child care				
WITC	3%	2%	1%	93%
Small College Cohort	2%	2%	2%	94%
National	2%	2%	2%	95%
g. Financial aid advising				
WITC	5%	31%	29%	35%
Small College Cohort	12%	30%	21%	36%
National	11%	27%	20%	42%
h. Computer lab				
WITC	42%	18%	12%	28%
Small College Cohort	34%	21%	11%	34%
National	32%	21%	11%	35%
<i>i.</i> Student organizations	-			
WITC	8%	15%	11%	66%
Small College Cohort	7%	10%	10%	73%
National	5%	8%	9%	77%
j. Transfer advising/planning				
WITC	1%	8%	16%	75%
Small College Cohort	4%	13%	17%	65%
National	5%	14%	18%	64%
k. Library resources and services	I	[]		
WITC	30%	23%	18%	29%
Small College Cohort	28%	26%	15%	30%
National	29%	27%	15%	30%
I. Services for students with disabilit				
WITC	5%	5%	5%	84%
Small College Cohort	3%	3%	3%	90%
National	3%	3%	3%	91%
m. Services for active military and vet				
WITC	1%	2%	1%	95%
Small College Cohort	2%	3%	3%	92%
National	2%	2%	2%	93%

(2) How Satisfied	SATISFACTION				
(2) How Satisfied	Very Somewhat Not at all N.A.				
a. Academic advising/planning					
WITC	43%	37%	2%	18%	
Small College Cohort	43%	38%	6%	13%	

(2) Llow Cottofied		SATISF	ACTION	
(2) How Satisfied	Very	Somewhat	Not at all	N.A.
National	39%	39%	7%	15%
b. Career counseling				
WITC	22%	18%	6%	54%
Small College Cohort	17%	18%	7%	58%
National	16%	18%	7%	58%
c. Job placement assistance	•			
WITC	12%	9%	5%	74%
Small College Cohort	7%	10%	8%	75%
National	6%	9%	7%	78%
d. Peer or other tutoring				
WITC	15%	9%	4%	72%
Small College Cohort	20%	16%	6%	58%
National	20%	17%	6%	57%
e. Skill labs (writing, math, etc.)				
WITC	24%	19%	4%	53%
Small College Cohort	24%	21%	5%	51%
National	23%	20%	5%	53%
f. Child care	•			
WITC	4%	4%	3%	90%
Small College Cohort	5%	5%	6%	84%
National	4%	5%	5%	86%
g. Financial aid advising				
WITC	43%	21%	4%	32%
Small College Cohort	35%	25%	8%	32%
National	30%	23%	9%	38%
h. Computer lab	•			
WITC	51%	19%	3%	27%
Small College Cohort	43%	23%	4%	31%
National	42%	22%	4%	33%
i. Student organizations				
WITC	17%	18%	4%	61%
Small College Cohort	13%	16%	6%	65%
National	11%	14%	6%	69%
j. Transfer advising/planning	•			
WITC	12%	12%	6%	70%
Small College Cohort	17%	18%	7%	58%
National	17%	18%	7%	57%
k. Library resources and services				
WITC	52%	19%	3%	26%
Small College Cohort	45%	24%	4%	28%
National	45%	24%	4%	27%
I. Services for students with disabiliti	es			
WITC	11%	6%	4%	80%
Small College Cohort	8%	6%	4%	81%
National	8%	6%	4%	82%

(2) How Satisfied	SATISFACTION				
(2) How Salislieu	Very	Somewhat	Not at all	N.A.	
m. Services for active military and veterans					
WITC	5%	2%	4%	89%	
Small College Cohort	7%	6%	5%	82%	
National	6%	5%	5%	84%	

(0) Linux lange strengt		IMPORTANCE	
(3) How Important	Very	Somewhat	Not at all
a. Academic advising/planning			
WITC	61%	31%	8%
Small College Cohort	69%	24%	7%
National	68%	24%	8%
b. Career counseling			
WITC	46%	32%	21%
Small College Cohort	46%	29%	25%
National	48%	28%	24%
c. Job placement assistance			
WITC	42%	29%	29%
Small College Cohort	35%	30%	35%
National	35%	30%	35%
d. Peer or other tutoring			
WITC	38%	29%	32%
Small College Cohort	41%	30%	29%
National	43%	29%	28%
e. Skill labs (writing, math, etc.)			
WITC	42%	33%	25%
Small College Cohort	43%	32%	26%
National	43%	31%	26%
f. Child care			
WITC	31%	16%	53%
Small College Cohort	29%	20%	52%
National	28%	19%	53%
g. Financial aid advising			
WITC	70%	14%	15%
Small College Cohort	65%	18%	17%
National	63%	18%	19%
h. Computer lab			
WITC	60%	25%	15%
Small College Cohort	55%	27%	19%
National	54%	27%	19%
i. Student organizations			
WITC	26%	38%	36%
Small College Cohort	27%	35%	38%
National	26%	34%	40%

(2) How Important		IMPORTANCE				
(3) How Important	Very	Somewhat	Not at all			
j. Transfer advising/planning						
WITC	33%	32%	36%			
Small College Cohort	46%	25%	29%			
National	49%	24%	27%			
k. Library resources and services						
WITC	59%	28%	13%			
Small College Cohort	58%	26%	16%			
National	60%	25%	15%			
<i>I.</i> Services for students with disabilities						
WITC	52%	14%	34%			
Small College Cohort	45%	15%	39%			
National	45%	15%	40%			
m. Services for active military and veterans						
WITC	47%	15%	38%			
Small College Cohort	43%	15%	42%			
National	42%	15%	43%			

13. During the current academic term at this college, I completed registration before the first class session(s).	Yes, I was registered for <u>all</u> of my courses before the first class sessions(s)	Mostly; I was registered for <u>most</u> of my courses before the first class session(s)	Partly; I was registered for <u>some</u> of my courses before the first class session(s)	No, I was <u>not</u> registered for <u>any</u> of my courses before the first class session(s)
WITC	94%	5%	1%	1%
Small College Cohort	90%	6%	2%	2%
National	89%	7%	2%	2%

14. The one response that best describes my experience with <u>orientation</u> when I first came to this college is:	I took part in an online orientation prior to the beginning of classes	campus orientation prior to the beginning	I enrolled in an orientation course as part of my course schedule during my first academic term	college orientation	I was unable to participate in orientation due to scheduling or other issues
WITC	18%	55%	2%	7%	17%
Small College Cohort	11%	47%	10%	15%	18%
National	14%	45%	7%	16%	17%

15. During my first academic year at this college, I participated in a <u>first-year experience</u> program.	Yes	No
WITC	10%	90%

Small College Cohort	21%	79%
National	18%	82%

16. During my first academic year at this college, I participated in an <u>organized learning community</u> (a formal program in which groups of students take two or more classes together).	Yes	No
WITC	16%	84%
Small College Cohort	11%	89%
National	9%	91%

17. During my first academic year at this college, I participated in a <u>student success course</u> (a course that teaches the skills needed to succeed in college).	Yes	No
WITC	13%	87%
Small College Cohort	33%	67%
National	29%	71%

18. I was <u>told</u> that I should enroll in a developmental/remedial course (also referred to as Basic Skills, College Prep, etc.) in my first academic term at this college, and I	Did enroll in <u>more than</u> <u>one</u> of these courses	Did enroll in <u>one</u> of these courses	Did not enroll in any of these courses	N.A.
WITC	5%	15%	21%	59%
Small College Cohort	14%	21%	18%	47%
National	14%	21%	17%	48%

19. During the current academic term at this college, my instructors clearly explained a class attendance policy that specified how many classes I could miss without penalty.	<u>All</u> of my instructors explained a class attendance policy	<u>Most</u> of my instructors explained a class attendance policy	Some of my instructors explained a class attendance policy	<u>None</u> of my instructors explained a class attendance policy
WITC	78%	8%	8%	6%
Small College Cohort	78%	13%	6%	2%
National	78%	14%	6%	2%

20. Before the end of my first academic term at this college, an advisor helped me develop an academic plan (a personalized plan with a defined sequence of courses for completing a college certificate or degree and/or for transferring to a 4-year college or university).	Yes	No	I'm still in my first term; I have not yet developed an academic plan
WITC	38%	33%	29%
Small College Cohort	53%	31%	16%
National	50%	36%	15%

21. Someone at this college contacts me if I am struggling with my studies to help me get the assistance I need.	Yes	No	N.A.
WITC	31%	32%	37%
Small College Cohort	26%	44%	30%
National	21%	50%	29%

22. During the current academic year at this college, I participated in supplemental instruction/supplemental learning (extra class sessions with the instructor or an experienced student).	Never	Less than 1 time a week	1 to 2 times a week	3 to 4 times a week	More than 4 times a week
WITC	81%	11%	6%	1%	<1%
Small College Cohort	78%	11%	8%	1%	1%
National	79%	11%	8%	1%	1%

23. How likely is it that the following issues would cause you to withdraw from class or from WITC?	Very likely	Likely	Some- what likely	Not likely
a. Working full-time				
WITC	15%	15%	22%	48%
Small College Cohort	20%	17%	21%	42%
National	21%	18%	21%	40%
b. Caring for dependents				
WITC	9%	12%	23%	56%
Small College Cohort	12%	15%	21%	52%
National	12%	15%	21%	52%
c. Academically unprepared				
WITC	5%	6%	20%	68%
Small College Cohort	7%	11%	23%	58%
National	8%	12%	24%	56%

23. How likely is it that the following issues would cause you to withdraw from class or from WITC?	Very likely	Likely	Some- what likely	Not likely
d. Lack of finances				
WITC	27%	15%	22%	36%
Small College Cohort	26%	18%	23%	33%
National	27%	18%	22%	33%
e. Transfer to a 4-year college or university				
WITC	7%	8%	16%	69%
Small College Cohort	22%	15%	18%	46%
National	25%	16%	18%	40%

24. How supportive are your friends of your attending WITC?	Extremely	Quite a bit	Somewhat	Not very
WITC	60%	26%	11%	4%
Small College Cohort	52%	29%	14%	4%
National	51%	30%	15%	4%

25. How supportive is your immediate family of your attending WITC?	Extremely	Quite a bit	Somewhat	Not Very
WITC	73%	20%	4%	2%
Small College Cohort	68%	21%	8%	2%
National	67%	21%	9%	3%

26. Indicate which of the following are your reasons/goals for attending WITC.	Yes	No
a. Complete a certificate program		
WITC	60%	40%
Small College Cohort	46%	54%
National	42%	58%
b. Obtain an associate degree		
WITC	75%	25%
Small College Cohort	78%	22%
National	77%	23%
c. Transfer to a 4-year college or university		
WITC	36%	64%
Small College Cohort	59%	41%
National	67%	33%
d. Obtain or update job-related skills		
WITC	70%	30%
Small College Cohort	63%	37%
National	60%	40%

26. Indicate which of the following are your reasons/goals for attending WITC.	Yes	No
e. Change careers		
WITC	39%	61%
Small College Cohort	34%	66%
National	33%	67%
f. Self-improvement/personal enjoyment		
WITC	70%	30%
Small College Cohort	67%	33%
National	66%	34%

27. Indicate which of the following are sources	Major	Minor	Not a
you use to pay your tuition at WITC.	source	source	source
a. My own income/savings			
WITC	36%	41%	23%
Small College Cohort	32%	33%	34%
National	36%	32%	32%
b. Income/savings from family			
WITC	16%	16%	68%
Small College Cohort	23%	20%	58%
National	26%	19%	55%
c. Employer contributions			
WITC	5%	9%	86%
Small College Cohort	6%	7%	88%
National	5%	7%	88%
d. Active military or veteran benefits			
WITC	4%	1%	95%
Small College Cohort	5%	2%	93%
National	5%	2%	93%
e. Grants			
WITC	40%	12%	48%
Small College Cohort	37%	12%	51%
National	33%	11%	56%
f. Scholarships			
WITC	14%	26%	63%
Small College Cohort	22%	16%	62%
National	17%	13%	70%
g. Student loans (bank, etc.)			
WITC	42%	10%	48%
Small College Cohort	26%	9%	65%
National	22%	9%	70%
h. Public assistance			
WITC	4%	4%	92%
Small College Cohort	7%	5%	88%
National	7%	5%	88%

28. When do you plan to take classes at WITC again?	I will accomplish my goal(s) during this academic term and will not be returning	l have no current plan to return	Within the next 12 months	Uncertain
WITC	11%	7%	64%	17%
Small College Cohort	18%	7%	59%	17%
National	17%	6%	61%	16%

29. At WITC, in what range is your overall college grade average (GPA)?	A	В	С	D or lower	Do not have a GPA at WITC
WITC	38%	48%	9%	3%	3%
Small College Cohort	29%	46%	19%	2%	4%
National	28%	45%	19%	2%	5%

30. In what range was your overall high school grade average (GPA)?	A	В	С	D or lower	l do not remember
WITC	21%	41%	25%	4%	9%
Small College Cohort	27%	41%	20%	4%	8%
National	26%	42%	20%	4%	8%

31. When do you most frequently take classes at WITC?	Day Classes (morning or afternoon)	Evening classes	Weekend classes
WITC	96%	4%	0%
Small College Cohort	82%	18%	<1%
National	79%	20%	<1%

32. During the current academic term, how many classes are you taking	None	1	2	3	4	5 or more
a. Face-to-face (a class in which all instruction is face-to-face in a classroom))
WITC	<1%	17%	25%	21%	19%	19%
Small College Cohort	4%	21%	26%	21%	15%	14%
National	2%	19%	28%	23%	16%	11%
b. Online (a class in chich all instructi	on is onlin	e)				
WITC	73%	17%	6%	2%	1%	1%
Small College Cohort	64%	23%	8%	3%	1%	1%
National	71%	19%	6%	2%	1%	1%

32. During the current academic term, how many classes are you taking	None	1	2	3	4	5 or more
c. Hybrid (a class that is a mixture of face-to-face and online instruction)						
WITC	77%	14%	5%	1%	1%	1%
Small College Cohort	73%	17%	6%	3%	1%	1%
National	77%	14%	5%	2%	1%	1%

33. How many TOTAL credit hours have you earned at WITC, not counting the courses you are currently taking this term?	None	1-14 credits	15-29 credits	30-44 credits	45-60 credits	Over 60 credits
WITC	14%	42%	21%	12%	7%	5%
Small College Cohort	10%	32%	25%	14%	12%	9%
National	10%	33%	23%	14%	12%	9%

34. How many <u>total</u> academic terms have you been enrolled at this college?	This is my first academic term	This is my second academic term	This is my third or fourth academic term	This is my fifth or sixth academic term	I have been enrolled more than six academic terms
WITC	30%	36%	23%	7%	4%
Small College Cohort	21%	31%	29%	12%	7%
National	19%	29%	29%	13%	9%

35. Would you recommend WITC to a friend or family member?	Yes	No
WITC	96%	4%
Small College Cohort	93%	7%
National	94%	6%

36. How would you evaluate your entire educational experience at WITC?	Excellent	Good	Fair	Poor
WITC	53%	41%	5%	1%
Small College Cohort	35%	51%	12%	1%
National	34%	52%	12%	1%

37. Do you have children who live with you and depend on you for their care?	Yes	No
WITC	30%	70%
Small College Cohort	25%	75%
National	22%	78%

38. Mark your age group	Under 18	18- 19	20- 21	22- 24	25- 29	30- 39	40- 49	50- 64	65+
WITC	0%	27%	21%	15%	15%	14%	6%	2%	<1%
Small College Cohort - CCSSE does not provide data for this question.									
National - CCSSE does not provide data for this question.									

39. Your gender identity:	Man	Woman	Other	I prefer not to respond			
WITC	45%	54%	<1%	1%			
Small College Cohort - CCSSE does not provide data for this question.							
National - CCSSE does not provide data for this question.							

40. Are you married?	Yes	No
WITC	18%	82%
Small College Cohort	18%	82%
National	16%	84%

41. Is English your native (first) language?	Yes	No
WITC	96%	4%
Small College Cohort	89%	11%
National	83%	17%

42. Are you a current or former member of the U.S. Armed Forces, Reserves, or National Guard?	Yes	No
WITC	5%	95%
Small College Cohort	5%	95%
National	5%	95%

43. Are you an international student or non-resident alien?	Yes	No				
WITC	<1%	100%				
Small College Cohort - CCSSE does not provide data for this question.						
National - CCSSE does not provide data for this question.						

44. Are you a student-athlete on a team sponsored by WITC's athletics department?	Yes	No
WITC	<1%	100%
Small College Cohort	5%	95%
National	3%	97%

45.	What is your racial or ethnic identification?	American Indian or Alaskan Native	Asian	Black or African American	Hispanic or Latino		Pacific Islander (non- Native Hawaiian)	White	Other	l prefer not to respond
WITC		4%	2%	1%	1%	<1%	<1%	92%	1%	2%
Small College Cohort - CCSSE does not provide data for this question.										
Natior	nal - CCSSE doe	es not pi	ovide	data for	this que	estion.				

46. What is the highest academic credential you have earned?	None	GED	High School diploma	Vocational/ technical certificate	Associate's degree	Bachelor's degree	Master's/ doctoral/ professional degree
WITC	1%	5%	66%	17%	4%	5%	<1%
Small College Cohort	4%	5%	69%	10%	8%	4%	1%
National	3%	5%	71%	8%	8%	5%	1%

47. Who in your family has attended at least some college?	Mother	Father	Brother/ Sister	Child	Spouse/ Partner	Legal Guardian	No one
WITC	61%	50%	54%	3%	17%	1%	10%
Small College Cohort	55%	42%	51%	5%	15%	2%	15%
National	53%	42%	51%	4%	14%	2%	15%

2017 Special Focus Questions

 Since your first academic term at WITC, have you met (in person or online) with an academic advisor before registering for classes each term? 	Yes, before every academic term	Yes, before some academic terms, but not all	No
WITC	44%	28%	28%
Small College Cohort	62%	22%	17%
National	50%	29%	21%

2. Prior to registering for classes before this academic term at WITC, were you required to meet (in person or online) with an academic advisor?	Yes	No
WITC	43%	57%
Small College Cohort	60%	40%
National	50%	50%

3. During this academic term at WITC, how many times have you met (in person or online) with an academic advisor?	None	Once	Twice	More than twice
WITC	29%	31%	19%	21%
Small College Cohort	21%	27%	24%	29%
National	26%	29%	22%	23%

4. During this academic term at WITC, if you have met (in person or online) with an academic advisor more than once, did you meet with the same academic advisor each time?	Yes	No	I have only met with an academic advisor once this academic term at WITC	I have not met with an academic advisor during this academic term at WITC
WITC	37%	19%	24%	20%
Small College Cohort	42%	25%	18%	14%
National	32%	29%	20%	19%

5. During your most recent meeting (in person or online) with an academic advisor during this academic term at WITC, he or she discussed when your next advising session should be.	Yes	No	I have not met with an academic advisor during this academic term at WITC
WITC	23%	52%	24%
Small College Cohort	30%	54%	15%
National	27%	53%	20%

 I review progress toward my academic goals at WITC each time I meet (in person or online) with an academic advisor. 	Strongly agree	Agree	Disagree	Strongly disagree	I have not met with an academic advisor at WITC
WITC	26%	41%	11%	4%	19%
Small College Cohort	31%	41%	13%	5%	10%
National	29%	40%	13%	5%	13%

7. The first time I met with an academic advisor at WITC was	In person, one-on-one	In person, in a group setting	Online	I have not met (in person or online) with an academic advisor at WITC
WITC	77%	8%	2%	12%
Small College Cohort	81%	8%	3%	8%
National	79%	8%	3%	10%

 How long did your first academic advising session at WITC last? 	15 minutes or less	16-30 minutes	More than 30 minutes	l do not remember	I have not met (in person or online) with an academic advisor at WITC
WITC	27%	38%	14%	7%	13%
Small College Cohort	29%	42%	15%	7%	8%
National	29%	40%	14%	7%	10%

9. If you were told you needed to take a developmental education class at WITC, did an academic advisor clearly explain why?	Yes	No	I was not told I needed to take developmental education classes at WITC	I have not met (in person or online) with an academic advisor at WITC
WITC	19%	8%	60%	13%
Small College Cohort	30%	11%	52%	8%
National	28%	12%	51%	10%

 Has an academic advisor at WITC helped you select a program, major, or pathway of study? 	Yes, prior to starting classes my first academic term at WITC	Yes, but after classes began my first academic term at WITC	No	I have not met (in person or online) with an academic advisor at WITC
WITC	35%	7%	46%	12%
Small College Cohort	45%	12%	35%	7%
National	40%	14%	37%	10%

11. Prior to meeting (in person or online) with an academic advisor at WITC, I knew what I wanted my major to be.	Strongly agree	Agree	Disagree	Strongly disagree	I have not met with an academic advisor at WITC
WITC	57%	21%	6%	3%	13%
Small College Cohort	48%	26%	13%	5%	7%
National	44%	27%	14%	6%	9%

12. After first meeting (in person or online) with an academic advisor at WITC, my understanding of how long it would take to complete my academic goals	Changed to a shorter amount of time	Changed to a longer amount of time	Did not change	l do not remember	I have not met with an academic advisor at WITC
WITC	9%	28%	40%	9%	15%
Small College Cohort	12%	28%	38%	14%	8%
National	12%	29%	34%	15%	10%

 An academic advisor at WITC has clearly explained to me which classes I need to take in order to reach my academic goals. 	Strongly agree	Agree	Disagree	Strongly disagree	I have not met (in person or online) with an academic advisor at WITC
WITC	50%	30%	5%	1%	14%
Small College Cohort	48%	32%	8%	3%	8%
National	43%	32%	10%	4%	11%

14. At WITC, an academic advisor has provided me with information about academic support services (tutoring services, writing center, math skill lab, etc.)	Strongly agree	Agree	Disagree	Strongly disagree	I have not met (in person or online) with an academic advisor at WITC
WITC	37%	37%	9%	3%	14%
Small College Cohort	35%	37%	15%	5%	8%
National	31%	35%	17%	6%	11%

15. An academic advisor at WITC has talked with me about my commitments outside of school (work, children, dependents, etc.) to help me figure out how many courses to take.	Strongly agree	Agree	Disagree	Strongly disagree	I have not met (in person or online) with an academic advisor at WITC
WITC	20%	38%	22%	5%	15%
Small College Cohort	21%	31%	27%	12%	8%
National	18%	28%	29%	14%	11%

16. At WITC, an academic advisor has discussed my career interests with me.	Strongly agree	Agree	Disagree	Strongly disagree
WITC	30%	43%	18%	9%
Small College Cohort	32%	38%	19%	11%
National	28%	37%	21%	14%

17. At WITC, an academic advisor has discussed with me regional employment opportunities based on my career interests.	Strongly agree	Agree	Disagree	Strongly disagree	I have not discussed employment opportunities with an academic advisor at WITC
WITC	16%	28%	26%	6%	25%
Small College Cohort	14%	23%	32%	13%	18%
National	11%	19%	33%	16%	20%

18. At WITC, what has been your <u>main</u> source of academic advising (help with academic goal-setting, planning, course recommendations, graduation requirements, etc.)?	Instructors	Academic advisors (not instructors)	Friends, family, or other students	College website	Other college materials
WITC	48%	19%	24%	6%	3%
Small College Cohort	35%	34%	21%	7%	4%
National	29%	32%	24%	10%	5%

19. Has an academic advisor come to one of your classes at WITC to speak with you about your academic goals and planning	Yes	No	l do not know
WITC	22%	62%	16%
Small College Cohort	22%	67%	11%
National	19%	71%	11%

20. Have any of your instructors at WITC recommended that you meet (in person or online) with an academic advisor?	Yes	No
WITC	30%	70%
Small College Cohort	40%	60%
National	39%	61%